### 18" Recessed Handle ADA-compliant **Dishwasher**



300 Series - Stainless Steel SPE53C55UC



SPE53C55UC Stainless Steel

Also available in:

White SPE53C52UC Black SPE53C56UC

The 18" wide dishwasher perfectly fits in compact spaces.

#### **Features & Benefits**

46 dBA: dishwasher runs quietly so your kitchen conversations aren't interrupted.

Get hands-free voice operation with Amazon Alexa or Hey Google, smart reordering of detergent tabs via the Amazon Alexa app, plus so much more all with the Home Connect™ app on your smartphone.

3rd rack provides the perfect space for silverware and large utensils while its V shape leaves room below for taller items.

The Favorite button allows you to easily access your preferred cycle/option combination with 1 touch.

AquaStop Plus® detects leaks with a dual sensor system, and then contains them for premium protection.

<b>General Properties</b>	
Number of wash cycles	5
Number of options	5
Special Program	Machine Care
dBA	46
Wash system	PrecisionWash®
Drying system	PureDry
Third rack	Yes
Rack adjustability	RackMatic®
Tub material	Stainless steel
Control type	Buttons
Concealed water heating element	Yes
Leak protection system	24/7 AquaStop® Plus
NSF°-certified† sanitize option	Yes
Water softener	No
Five-level wash	Yes
Child Lock button suspension	Yes
Home Connect™ (Wi-Fi enabled)	Yes
Anti-Fingerprint Finish	Yes
Special features	24h delay start timer, Favorite button
Efficiency	
Water usage per cycle	3.2 gal
ENERGY STAR® certified	Yes
Total annual energy consumption	240 kWh
Capacity	

Technical Details		
Watts	1440 W	
Current	12 Amps	
Volts	120 V	
Frequency	60 Hz	
Power cord full length	67"	
Power cord install length from edge of unit when facing the door	Left – 51" Right – 51"	
Minimum water pressure	7 lb/sin	
Length inlet hose	65"	
Length outlet hose	80 5/8"	
Dimensions & Weight		
Overall appliance dimensions (HxWxD)	32 1/16" x 17 5/8" x 22 9/16"	
Required cutout size (HxWxD)	32 1/8" x 17 3/4" x 24"	
Adjustable feet	Yes	
Net weight	72 lbs	
Accessories—Optional		
Junction Box	SMZPCJB1UC	
Dishwasher Drain Hose Extension	SGZ1010UC	
Accessory Kit	SMZ5000	
Hinge for 4" Toekick Height Installation	SMZ5003	
Edge Protector + Power Cord Clip Install Kit	SMZEPCC1UC	

Technical Details

Capacity	
Total annual energy consumption	240 kWh
ENERGY STAR® certified	Yes
Water usage per cycle	3.2 gal

Number of place settings 10











Accessories: To purchase Bosch accessories, cleaners & parts please visit www.bosch-home.com/us/store or call 1-800-944-2904 (Mon to Fri 5 am to 6 pm PST). Sat 6 am to 3 pm PST). Notes: All height, width and depth dimensions are shown in inches. BSH reserves the absolute and unrestricted right to change product materials and specifications, at any time, without notice. Consult the product's installation instructions for final dimensional data and other details prior to making cutout.

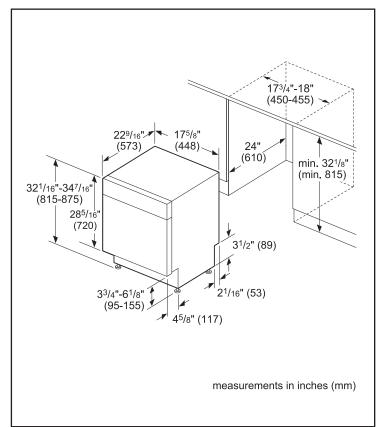
Warranties: Please see Use & Care manual or Bosch website for statement of limited warranty.

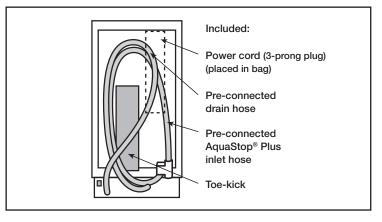
## 18" Recessed Handle ADA-compliant **Dishwasher**

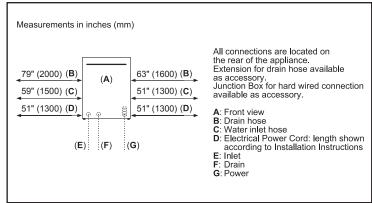


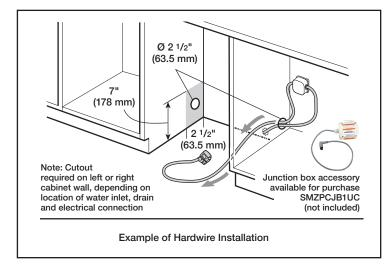
300 Series - Stainless Steel SPE53C55UC

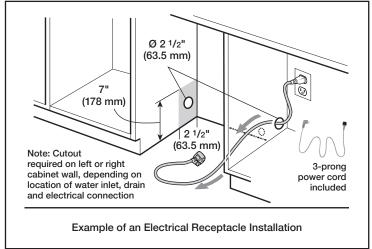
### **Installation Details**











Accessories: To purchase Bosch accessories, cleaners & parts please visit www.bosch-home.com/us/store or call 1-800-944-2904 (Mon to Fri 5 am to 6 pm PST). Sat 6 am to 3 pm PST). Notes: All height, width and depth dimensions are shown in inches. BSH reserves the absolute and unrestricted right to change product materials and specifications, at any time, without notice. Consult the product's installation instructions for final dimensional data and other details prior to making cutout.

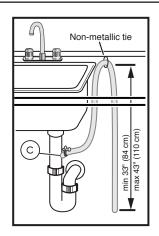
Warranties: Please see Use & Care manual or Bosch website for statement of limited warranty.

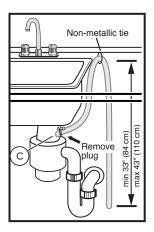
# 18" Recessed Handle ADA-compliant Dishwasher



300 Series - Stainless Steel SPE53C55UC

### **Installation Details**





Note: Plumbing installations will vary - refer to local codes. Drain hose included is 79" (201 cm) and can be extended to a maximum of 155 3/4" (396 cm).

Always use the approved drain hose extension kit (SGZ1010UC).

Ensure a portion of the drain hose is raised between min. 33" (84 cm) and max. 43" (110 cm) above the cabinet floor.