KIN30XT

30 INSERT HOOD, 1 MOTOR 600 CFM





Complete your Bertazzoni kitchen with this top-of-theline compact ventilation insert.

Choose among 4 extraction airflow speeds, reaching a maximum flow performance of 600 CFM (cubic feet per minute).

Easily throttle down airflow to 295 or 395 CFM with the digital airflow reducer

Enjoy the ultra-quiet performance rated at 1.5 sones (lowest setting)

Easily control all hood functions with the electronic controls or the included ADA-compliant remote control.

Enjoy powerful illumination of the cooking surface with 2 long lasting and bright LED lights, which also don't create additional heat and are energy efficient.

Filter out odors and grease with the restaurant-syle baffle filters in stainless steel, which can be easily cleaned periodically in the dishwasher.

The hood comes standard for venting outside the kitchen, but can be easily modified for recirculation by installing the optional charcoal filters.

Designed and manufactured with pride in Italy.

Industry leading 2 years parts and labor warranty.

PRODUCT FEATURES	
Size	30"
Hood type	Built-In
Hood finish	Stainless steel
Motor	1
Speed	3 + Booster
Hood control	Electronic with buttons
Remote control	Included
Lights	2 LED
Filters type	Baffle stainless steel
Extraction power	600 CFM
Sound rating	1.5 - 8 Sones
Recirculation	Yes
Duct cover	Not applicable
Duct size	6" diameter
TECHNICAL SPECIFICATIONS	
Electrical supply	110 V 60 HZ - 410 W 3.3 Amp
Power connection	NEMA 5-15P with 59" power cord
Certification	ADA Compliant,CEC,UL
Packaging dimensions and weight	W 32 1/2" H 16 3/4" D 17 5/8" 35.28 lbs
OPTIONAL ACCESSORIES	
901531	Charcoal filters
901532	Durable charcoal filters

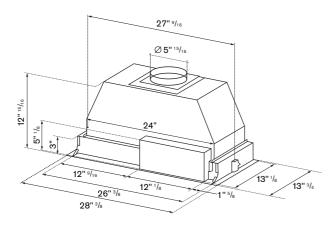
version: 3 bertazzoni.com

KIN30XT

30 INSERT HOOD, 1 MOTOR 600 CFM

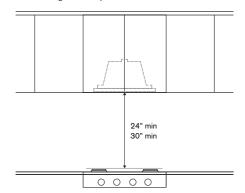


DIMENSIONS

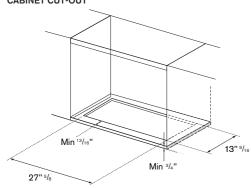


HOOD CLEARANCE

Recommended height above cooking surface Min 24" for induction/electric worktop Min 30" for gas worktop



CABINET CUT-OUT



ELECTRICAL CONNECTION

