Vanity Installation

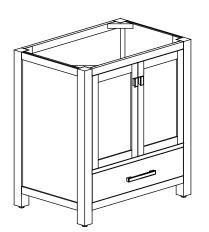
SUGGESTED TOOLS AND MATERIALS / OUTILS ET MATÉRIAUX PROPOSÉES



Tape Measure / Mètre à ruban

2

INSTALLATION INSTRUCTIONS / Les instructions d'installation

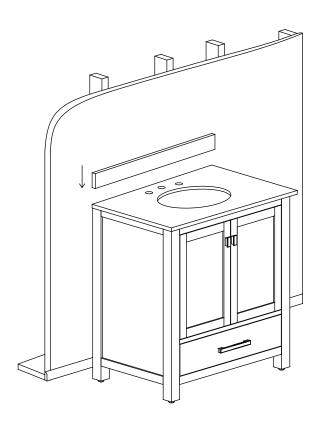


Remove vanity from box and examine vanity for any defects or damage.

Carefully place vanity against wall.

3

1



Install vanity top according to manufacturer's directions.

EUTxx-RS / QUTxx-RS / SUTxx-RS

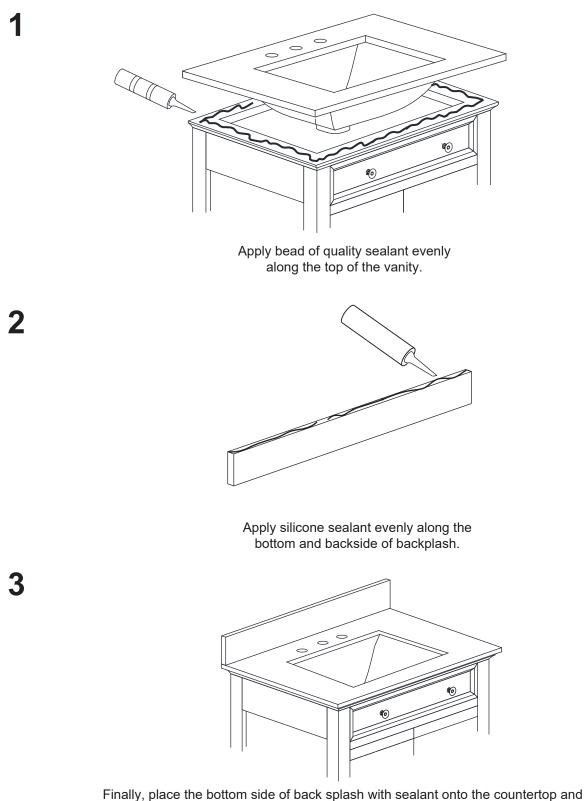
SUGGESTED TOOLS AND MATERIALS

Sealant



Tape Measure

VANITY TOP INSTALLATION



Finally, place the bottom side of back splash with sealant onto the countertop and check alignment of backsplash. Adjust the leg levelers as needed