Model: AIMG151PSSO

ICE MAKER



15-Inch Outdoor Gourmet Ice Maker with Built-In Drain Pump, Stainless Steel Door

Features

- 56 lbs total daily ice production capacity (50° water/70° air temperature)
- Clear, gourmet-style ice cubes, perfect for a variety of beverages
- 26-lbs bin storage capacity
- Wash mode for easy maintenance
- Ice scoop and 5/8" I.D. drain hose included
- Factory-installed drain pump
- Clad in 304 stainless steel for outdoor use
- ETL listed to the NSF-12 sanitation standard

Warranty

- One (1) year parts and labor
- Five (5) years sealed system parts
- See complete warranty for details





Model Details

Model	Voltage	Door Swing	Finish
AIMG151PSSOLH	115V	Left Hinge	Stainless Steel
AIMG151PSSORH	115V	Right Hinge	Stainless Steel

Ice Cube Details

Cube Type	Ice Cube Dimensions	Ice Shape
Gourmet	1-1/4" W x 1-3/8" L x 1-3/8" H	



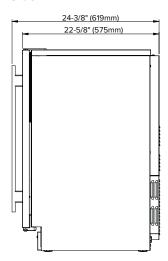




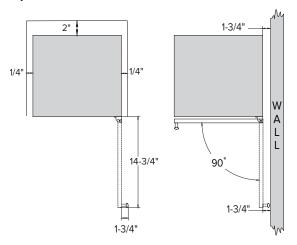
Front

14-15/16" (379mm)

Side



Top



Installation Notes

- Dimensions in parentheses are in millimeters
- Note: It is strongly advised to always use a water filter with your ice maker

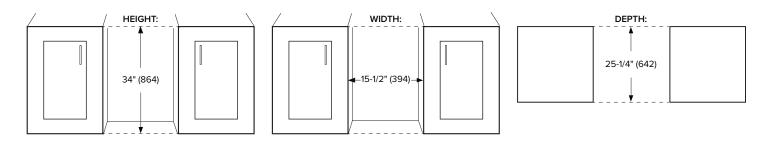
Specifications	
Model#	AIMG151PSSO
Daily Production Capacity (lbs/24hr)	56*
Storage Capacity (lbs)	26
Cube Type	Gourmet
Product Depth	22-5/8"
Depth with Handle	24-3/8"
Product Height	33-3/4"
Product Width	14-15/16"
Net Weight (lbs)	104
Water Inlet Size	1/4"
Drain Inlet Size	5/8"
Refrigerant	R134a
Cord Length (in.)	92
Amperage	4
Electric Supply	115V, 60 Hz

*50° water/70° air temp under electric supply (70° water/90° air temp = 46 lbs/day ice production)



NEMA 5-15P

Cutout Dimensions



Specifications are subject to change without notice. Visit Avallon.com for the latest information.