

#### **W060S**




# **BASE CABINET DIMENSIONS**

60" W x 21.75" D x 18" H

# **FEATURES**

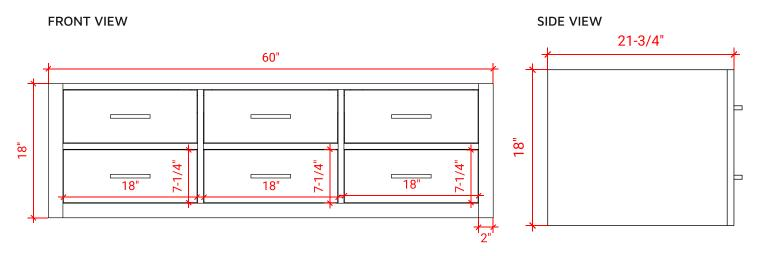
- Solid wood frame & plywood panels
- Dovetail drawers and joints
- Soft closing doors & drawers

# HARDWARE FINISHES

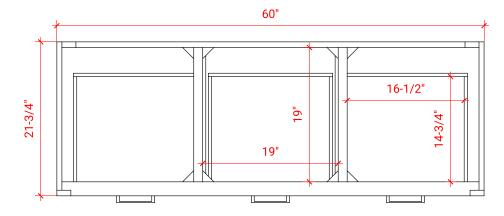


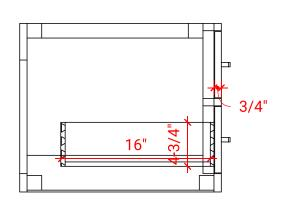
# **AVAILABLE COLORS**





#### **PLAN VIEW**







# **OVERALL DIMENSIONS**

60.25" W x 22" D x 1.5" H

#### **COUNTERTOP OPTIONS**



Carrara White Quartz CQ-060S-OVL-CT

# **FEATURES**

- Solid countertop with mitered edges & seams
- Undermount white oval sink
- Pre-drilled for 8" widespread faucet

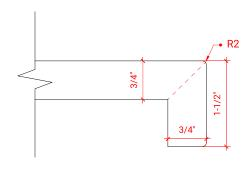
#### **INCLUDED**

- Countertop
- Matching Backsplash
- Oval Sink

#### **COUNTERTOP PLAN VIEW**

# 60-1/4" 8" 22-1/4" 16-1/4" 30-1/2"

#### **EDGE SIDE VIEW**



# THREE DIMENSIONAL COUNTERTOP VIEW

