

# **BASE CABINET DIMENSIONS**

60" W x 21.5" D x 18" H



# **FEATURES**

- Solid wood frame & plywood panels
- Dovetail drawers and joints
- · Soft closing doors & drawers

### HARDWARE FINISHES\*

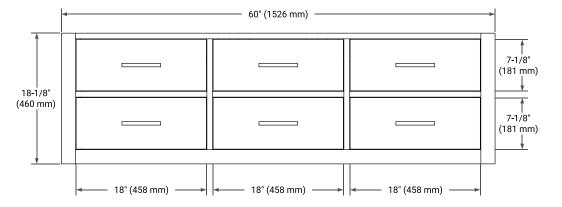


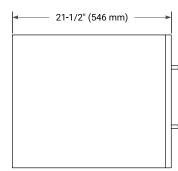
<sup>\*</sup> Hardware will come preinstalled. Other options are available in the store if you want a different finish.

### **AVAILABLE COLORS**

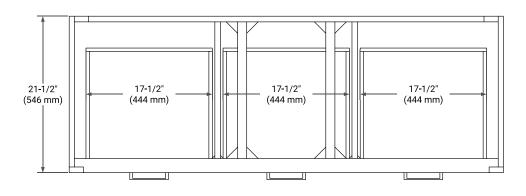


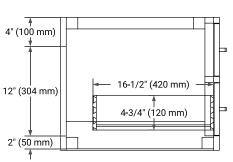
# FRONT VIEW SIDE VIEW





#### **PLAN VIEW**







# **OVERALL DIMENSIONS**

60.25" W x 22" D x 1.5" H

### **COUNTERTOP OPTIONS**



Carrara White Quartz

# **FEATURES**

- Solid countertop with mitered edges & seams
- Undermount white rectangular sink
- Pre-drilled for 8" widespread faucet

### **INCLUDED**

- Countertop
- Matching Backsplash
- Rectangle Sinks

### COUNTERTOP PLAN VIEW

# **EDGE SIDE VIEW**

