

# **W030S**




#### **BASE CABINET DIMENSIONS**

30" W x 21.75" D x 18" H

# **FEATURES**

- Solid wood frame & plywood panels
- Dovetail drawers and joints
- Soft closing doors & drawers

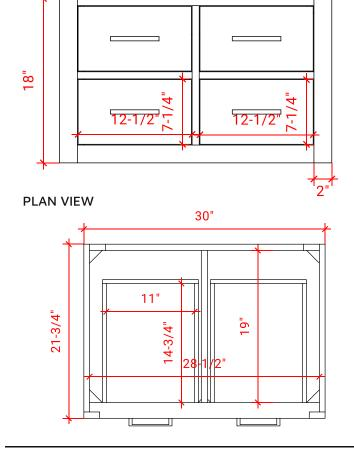
## HARDWARE FINISHES



#### **AVAILABLE COLORS**

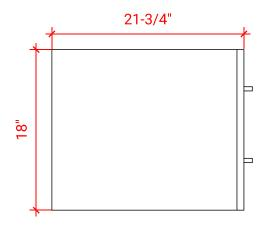


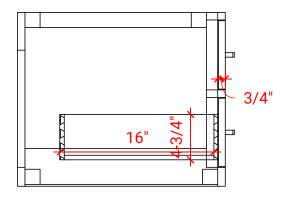
#### FRONT VIEW



30"

#### **SIDE VIEW**







#### **OVERALL DIMENSIONS**

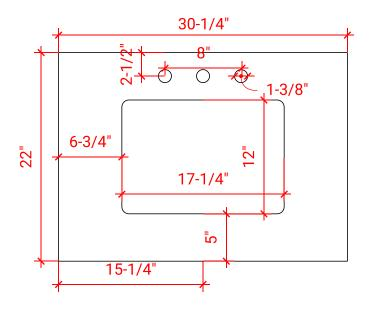
30.25" W x 22" D x 1.5" H

#### **COUNTERTOP OPTIONS**



Carrara White Quartz CO-030S-REC-CT

# COUNTERTOP PLAN VIEW



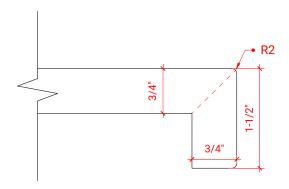
#### **FEATURES**

- Solid countertop with mitered edges & seams
- Undermount white rectangular sink
- Pre-drilled for 8" widespread faucet

#### **INCLUDED**

- Countertop
- Matching Backsplash
- Rectangle Sink

#### **EDGE SIDE VIEW**



## THREE DIMENSIONAL COUNTERTOP VIEW

