

BASE CABINET DIMENSIONS


60" W x 21.5" D x 33.5" H



FEATURES

- · Solid wood frame & plywood panels
- Dovetail drawers and joints
- Soft closing doors & drawers

HARDWARE FINISHES*

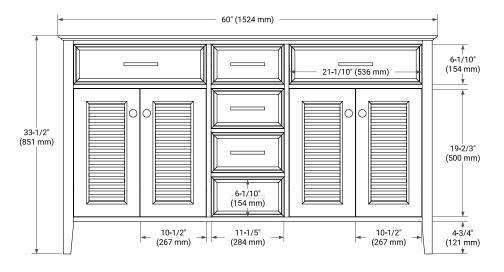


Hardware comes preinstalled with the illustrated option. Other finishes are available on our online store if you prefer a different one.

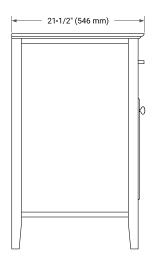
AVAILABLE COLORS



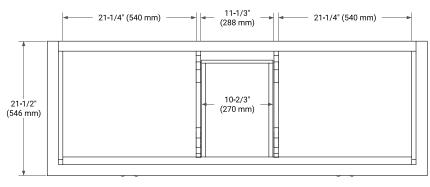
FRONT VIEW

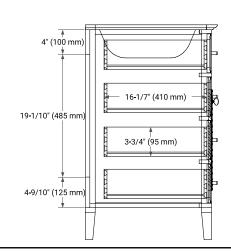


SIDE VIEW



PLAN VIEW







OVERALL DIMENSIONS

60.25" W x 22" D x 1.5" H

COUNTERTOP OPTIONS



Carrara White Quartz

FEATURES

- Solid countertop with mitered edges & seams
- Undermount white oval sink
- Pre-drilled for 8" widespread faucet

INCLUDED

- Countertop
- Matching Backsplash
- Oval Sinks

COUNTERTOP PLAN VIEW

EDGE SIDE VIEW

