

# M060S



### **BASE CABINET DIMENSIONS**

60" W x 21.5" D x 34.5" H

# **FEATURES**

- Solid wood frame & plywood panels
- Dovetail drawers and joints
- Soft closing doors & drawers

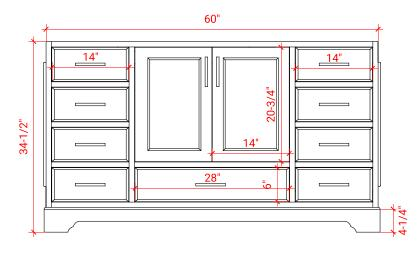
### HARDWARE FINISHES



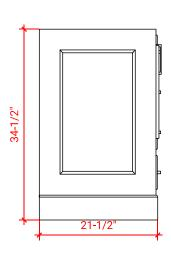
### **AVAILABLE COLORS**



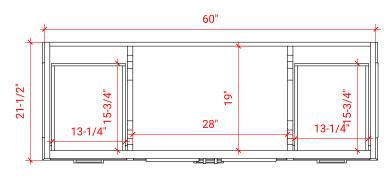
### **FRONT VIEW**



#### SIDE VIEW



### **PLAN VIEW**



# 16-1/2" = 1"



### **OVERALL DIMENSIONS**

60.25" W x 22"·D x 1.5" H

## **COUNTERTOP OPTIONS**



Carrara White Quartz CQ-060S-REC-CT

### **FEATURES**

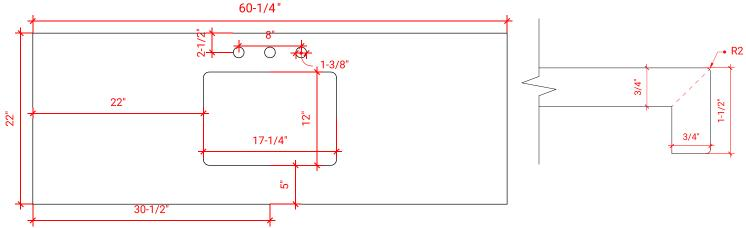
- Solid countertop with mitered edges & seams
- Undermount white rectangular sink
- Pre-drilled for 8" widespread faucet

### **INCLUDED**

- Countertop
- Matching Backsplash
- Rectangle Sink

### COUNTERTOP PLAN VIEW

# **EDGE SIDE VIEW**



### THREE DIMENSIONAL COUNTERTOP VIEW

