

M036S-L



BASE CABINET DIMENSIONS

36" W x 21.5" D x 34.5" H

FEATURES

- Solid wood frame & plywood panels
- Dovetail drawers and joints
- Soft closing doors & drawers

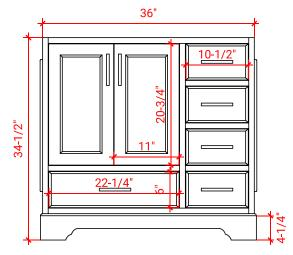
HARDWARE FINISHES



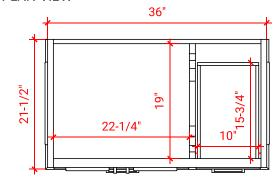
AVAILABLE COLORS



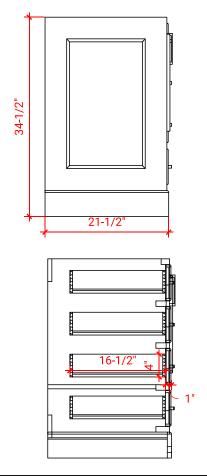
FRONT VIEW



PLAN VIEW



SIDE VIEW





OVERALL DIMENSIONS

36.25" W x 22" D x 1.5" H

COUNTERTOP OPTIONS



Carrara White Quartz CQ-036S-L-REC-CT

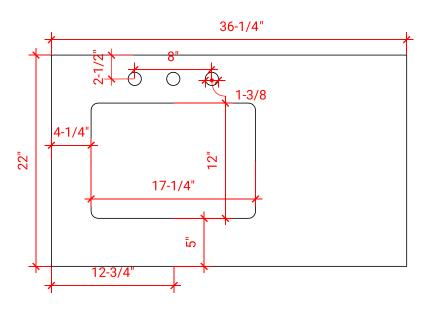
FEATURES

- Solid countertop with mitered edges & seams
- Undermount white rectangular sink
- Pre-drilled for 8" widespread faucet

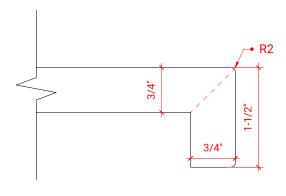
INCLUDED

- Countertop
- Matching Backsplash
- Rectangle Sink

COUNTERTOP PLAN VIEW



EDGE SIDE VIEW



THREE DIMENSIONAL COUNTERTOP VIEW

