

# **R060D**




# **BASE CABINET DIMENSIONS**

60" W x 21.5" D x 34.5" H

# **FEATURES**

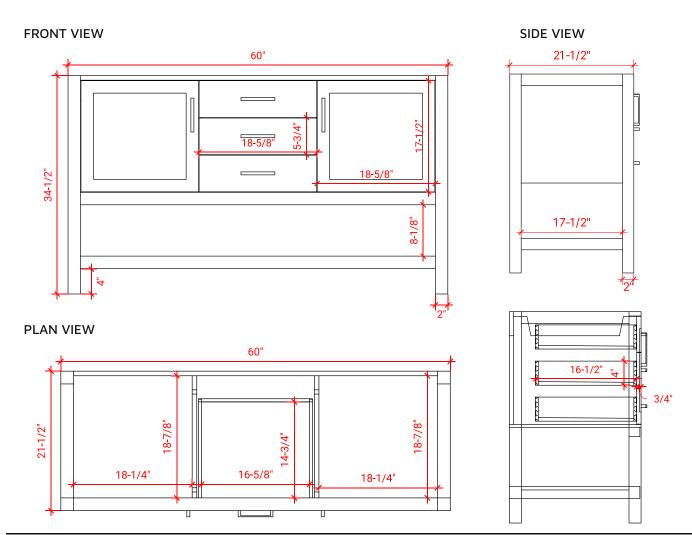
- Solid wood frame & plywood panels
- Dovetail drawers and joints
- Soft closing doors & drawers

# HARDWARE FINISHES



# **AVAILABLE COLORS**







# **OVERALL DIMENSIONS**

60.25" W x 22" D x 1.5" H

### **COUNTERTOP OPTIONS**



Carrara White Quartz CQ-060D-OVL-CT

# **FEATURES**

- Solid countertop with mitered edges & seams
- Undermount white oval sink
- Pre-drilled for 8" widespread faucet

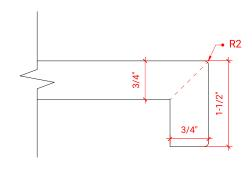
### **INCLUDED**

- Countertop
- Matching Backsplash
- Oval Sinks

### COUNTERTOP PLAN VIEW

# 60-1/4" 8" 1-3/8" 1-3/8" 1-3/4" 12-3/4"

### **EDGE SIDE VIEW**



### THREE DIMENSIONAL COUNTERTOP VIEW

