

# **BASE CABINET DIMENSIONS**

42" W x 21.6" D x 34.5" H



### **FEATURES**

- Solid wood frame & plywood panels
- Dovetail drawers and joints
- Soft closing doors & drawers

# HARDWARE FINISHES\*

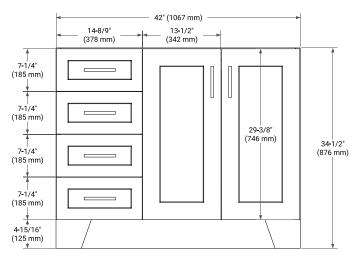


Hardware comes preinstalled with the illustrated option. Other finishes are available on our online store if you prefer a different one.

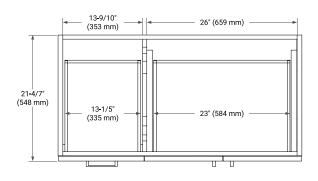
# AVAILABLE COLORS



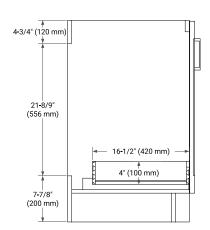
### FRONT VIEW

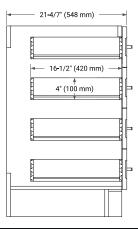


#### PLAN VIEW



### SIDE VIEW





# **OVERALL DIMENSIONS**

42.25" W x 22" D x 1.5" H

# COUNTERTOP OPTIONS



Carrara White Quartz

### COUNTERTOP PLAN VIEW

# FEATURES

- Solid countertop with mitered edges & seams
- Undermount white rectangular sink
- Pre-drilled for 8" widespread faucet

# INCLUDED

- Countertop
- Matching Backsplash
- Rectangle Sink

# 42-1/4" (1073 mm) • R2 8" (204 mm) -> 2-1/2" (63.5 mm) ) \_\_\_O\_\_\_ 1-3/8" (35 mm) ()4 3/4"<sup>(</sup>(18 mm) 1-1/2" (40 mm) 3/4" (18 mm) 22' 12" (305 mm) (559 mm) 17-1/8" (435 mm) 5" (127 mm) 13-3/4" (350 mm) THREE DIMENSIONAL COUNTERTOP VIEW 4" (102 mm) ₩. <u>1-1/2"</u>(40 mm) 42-1/4" (1073 mm) <sup>22"</sup> (559 mm)

### EDGE SIDE VIEW