

BASE CABINET DIMENSIONS

36" W x 21.6" D x 34.5" H



FEATURES

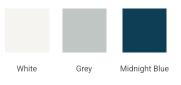
- Solid wood frame & plywood panels
- Dovetail drawers and joints
- Soft closing doors & drawers

HARDWARE FINISHES*



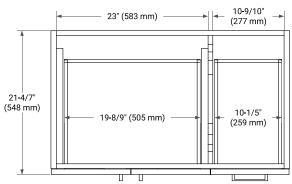
Hardware comes preinstalled with the illustrated option. Other finishes are available on our online store if you prefer a different one.

AVAILABLE COLORS

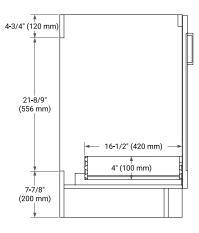


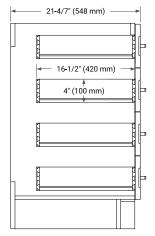
FRONT VIEW 36" (915 mm) 11**-**8/9" 11**-**8/9" (302 mm) (302 mm) 7-1/4" (185 mm) 7-1/4" (185 mm) 29-3/8" (746 mm) 34-1/2 7-1/4" (185 mm) (876 mm) 7-1/4" (185 mm) 4-15/16" (125 mm)

PLAN VIEW



SIDE VIEW





OVERALL DIMENSIONS

36.25" W x 22" D x 1.5" H

COUNTERTOP OPTIONS



Carrara White Quartz

22"

COUNTERTOP PLAN VIEW

FEATURES

- Solid countertop with mitered edges & seams
- Undermount white rectangular sink
- Pre-drilled for 8" widespread faucet

INCLUDED

- Countertop
- Matching Backsplash
- Rectangle Sink

— 36-1/4" (920 mm) • R2 8" (204 mm) 2-1/2" (63.5 mm) ► -) _____ 1-3/8" (35 mm) 4 3/4"⁽(18 mm) 1-1/2" (40 mm) 3/4" (18 mm) 12" (305 mm) (559 mm) 17-1/8" (435 mm) 5" (12[']7 mm) 12-5/16" (312 mm) THREE DIMENSIONAL COUNTERTOP VIEW **4**" (102 mm) ★ . _____ 1-1/2" (40 mm) 36-714" (920 mm) ^{22"}(559 mm)

EDGE SIDE VIEW