

BASE CABINET DIMENSIONS


66" W x 21.5" D x 34.5" H



FEATURES

- · Solid wood frame & plywood panels
- · Dovetail drawers and joints
- Soft closing doors & drawers


HARDWARE FINISHES*



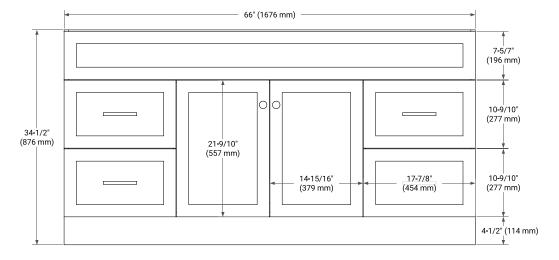
Hardware comes preinstalled with the illustrated option.

Other finishes are available on our online store if you prefer a different one.

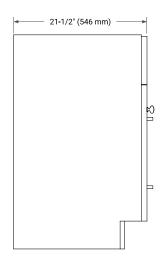
AVAILABLE COLORS



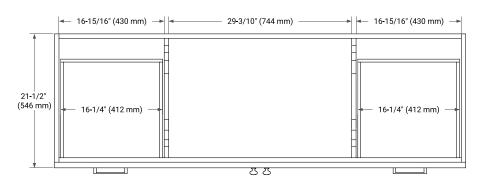
FRONT VIEW

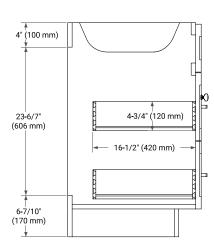


SIDE VIEW



PLAN VIEW







OVERALL DIMENSIONS

66.25" W x 22" D x 1.5" H

COUNTERTOP OPTIONS



Carrara White Quartz

FEATURES

- Solid countertop with mitered edges & seams
- · Undermount white rectangular sink
- Pre-drilled for 8" widespread faucet

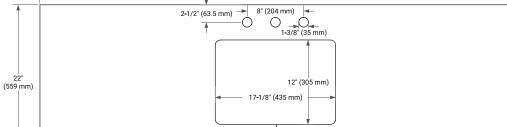
INCLUDED

- Countertop
- Matching Backsplash
- Rectangle Sink

COUNTERTOP PLAN VIEW

33-1/8" (841.5 mm)

66-1/4" (1683 mm)



5" (127 mm)

EDGE SIDE VIEW

