

# **BASE CABINET DIMENSIONS**


66" W x 21.5" D x 34.5" H



# **FEATURES**

- · Solid wood frame & plywood panels
- · Dovetail drawers and joints
- Soft closing doors & drawers

# **HARDWARE FINISHES\***



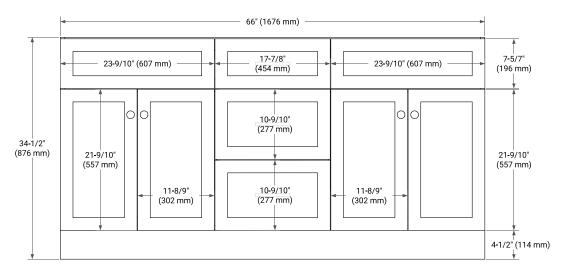
Hardware comes preinstalled with the illustrated option.

Other finishes are available on our online store if you prefer a different one.

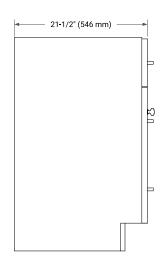
# **AVAILABLE COLORS**



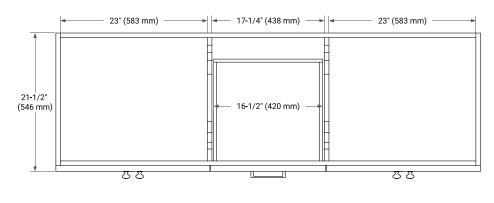
### FRONT VIEW

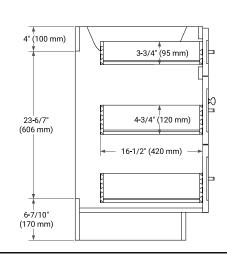


# SIDE VIEW



### **PLAN VIEW**







# **OVERALL DIMENSIONS**

66.25" W x 22" D x 1.5" H

# **COUNTERTOP OPTIONS**



Carrara White Quartz

# **FEATURES**

- Solid countertop with mitered edges & seams
- Undermount white rectangular sink
- Pre-drilled for 8" widespread faucet

# **INCLUDED**

- Countertop
- Matching Backsplash
- Rectangle Sinks

### COUNTERTOP PLAN VIEW

# 66-1/4" (1683 mm) 2-1/2" (63.5 mm) 8" (204 mm) 1-3/8" (35 mm) 12" (559 mm) 12" (305 mm) 5" (127 mm)

### **EDGE SIDE VIEW**

