

# **BASE CABINET DIMENSIONS**

48" W x 21.5" D x 34.5" H



# **FEATURES**

- Solid wood frame & plywood panels
- Dovetail drawers and joints
- · Soft closing doors & drawers

### **HARDWARE FINISHES\***



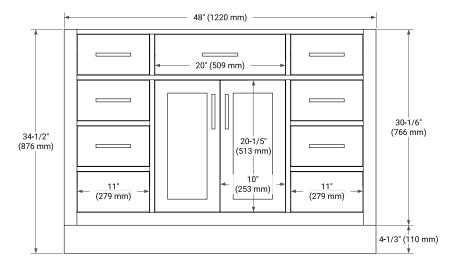
Hardware comes preinstalled with the illustrated option.

Other finishes are available on our online store if you prefer a different one.

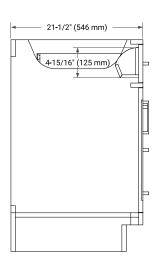
#### **AVAILABLE COLORS**



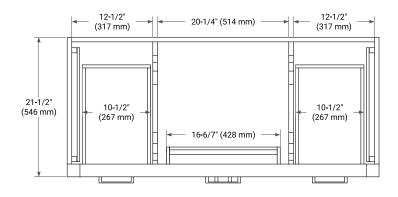
#### **FRONT VIEW**

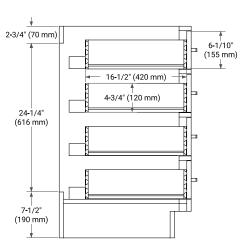


#### SIDE VIEW



# **PLAN VIEW**







# **OVERALL DIMENSIONS**

48.25" W x 22" D x 1.5" H

### **COUNTERTOP OPTIONS**



Carrara White Quartz

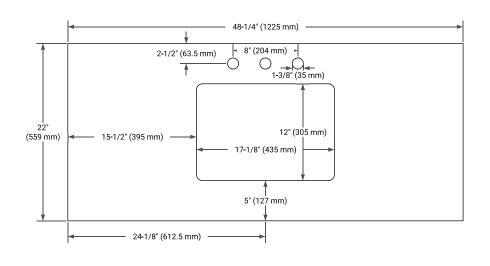
# **FEATURES**

- Solid countertop with mitered edges & seams
- Undermount white rectangular sink
- Pre-drilled for 8" widespread faucet

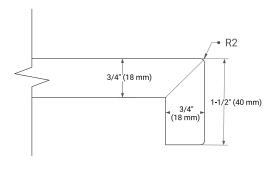
### **INCLUDED**

- Countertop
- Matching Backsplash
- Rectangle Sink

#### COUNTERTOP PLAN VIEW



#### **EDGE SIDE VIEW**



### THREE DIMENSIONAL COUNTERTOP VIEW

