

### **BASE CABINET DIMENSIONS**

36" W x 21.5" D x 34.5" H



## **FEATURES**

- Solid wood frame & plywood panels
- Dovetail drawers and joints
- · Soft closing doors & drawers

## HARDWARE FINISHES\*

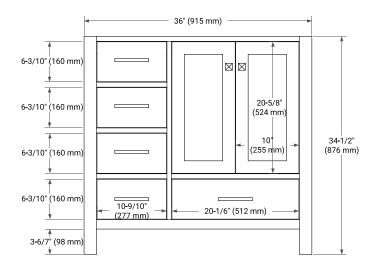


Hardware comes preinstalled with the illustrated option. Other finishes are available on our online store if you prefer a different one.

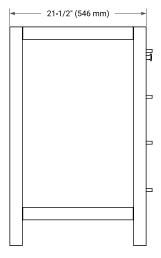
## **AVAILABLE COLORS**



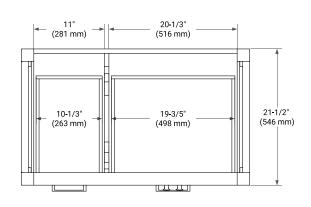
## **FRONT VIEW**

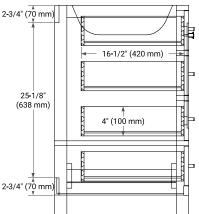


## SIDE VIEW



### **PLAN VIEW**







# **OVERALL DIMENSIONS**

36.25" W x 22" D x 1.5" H

## **COUNTERTOP OPTIONS**



Carrara White Quartz

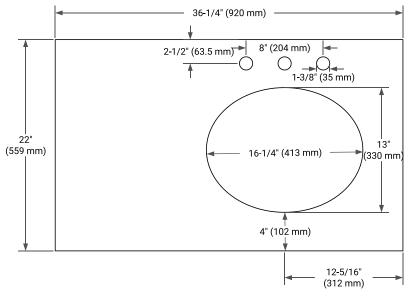
# **FEATURES**

- Solid countertop with mitered edges & seams
- Undermount white oval sink
- Pre-drilled for 8" widespread faucet

## **INCLUDED**

- Countertop
- Matching Backsplash
- Oval Sink

#### **COUNTERTOP PLAN VIEW**



#### **EDGE SIDE VIEW**

