

BASE CABINET DIMENSIONS

42" W x 21.5" D x 34.5" H



FEATURES

- Solid wood frame & plywood panels
- Dovetail drawers and joints
- Soft closing doors & drawers

HARDWARE FINISHES*

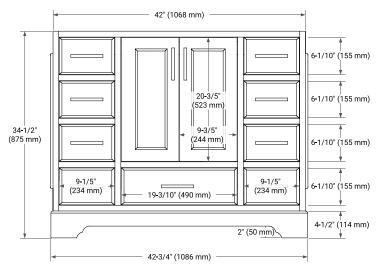


*Hardware comes preinstalled with the illustrated option. Other finishes are available on our online store if you prefer a different one.

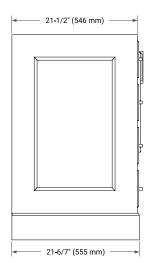
AVAILABLE COLORS



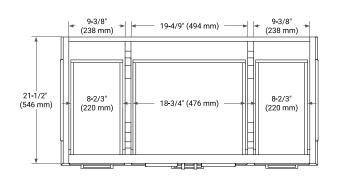
FRONT VIEW



SIDE VIEW



PLAN VIEW



4" (100 mm) 23" (586 mm) 4" (100 mm) 4" (100 mm)



OVERALL DIMENSIONS

43" W x 22" D x 0.75" H

COUNTERTOP OPTIONS



Carrara Marble

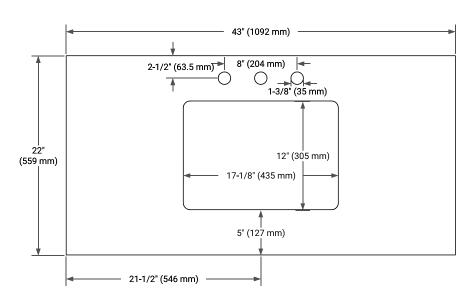
FEATURES

- Solid countertop with mitered edges & seams
- Undermount white rectangular sink
- Pre-drilled for 8" widespread faucet

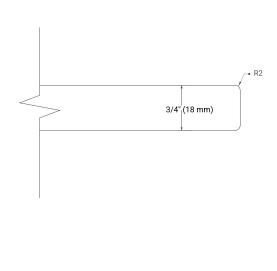
INCLUDED

- Countertop
- Matching Backsplash
- Rectangle Sink

COUNTERTOP PLAN VIEW



EDGE SIDE VIEW



THREE DIMENSIONAL COUNTERTOP VIEW

