

## M036S-R



## **BASE CABINET DIMENSIONS**

36" W x 21.5" D x 34.5" H

# **FEATURES**

- Solid wood frame & plywood panels
- Dovetail drawers and joints
- Soft closing doors & drawers

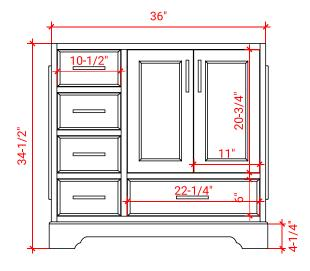
## HARDWARE FINISHES



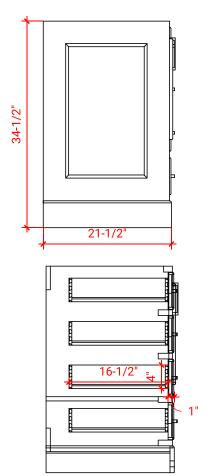
## **AVAILABLE COLORS**



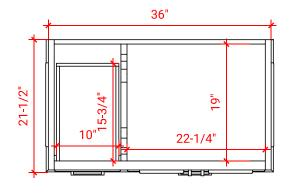
#### **FRONT VIEW**



#### SIDE VIEW



## **PLAN VIEW**





## **OVERALL DIMENSIONS**

37" W x 22" D x 0.75" H

# **COUNTERTOP OPTIONS**



Carrara Marble CW2-037S-R-REC-CT

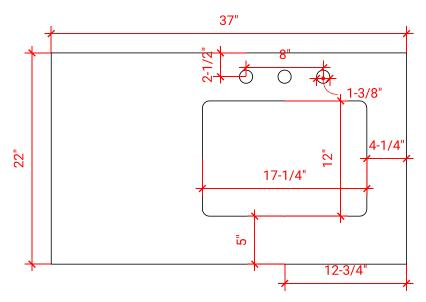
## **FEATURES**

- Solid countertop with mitered edges & seams
- Undermount white rectangular sink
- Pre-drilled for 8" widespread faucet

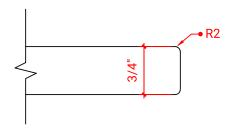
#### **INCLUDED**

- Countertop
- Matching Backsplash
- Rectangle Sink

# COUNTERTOP PLAN VIEW



#### **EDGE SIDE VIEW**



### THREE DIMENSIONAL COUNTERTOP VIEW

