

### **BASE CABINET DIMENSIONS**


36" W x 21.5" D x 34.5" H



# **FEATURES**

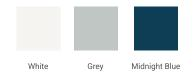
- Solid wood frame & plywood panels
- Dovetail drawers and joints
- Soft closing doors & drawers

# **HARDWARE FINISHES\***

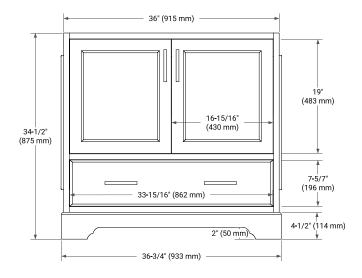


\*Hardware comes preinstalled with the illustrated option. Other finishes are available on our online store if you prefer a different one.

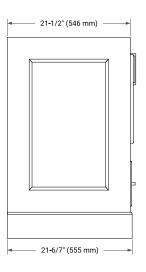
# **AVAILABLE COLORS**



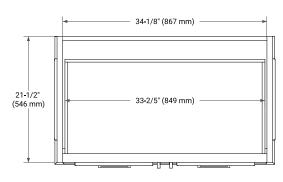
#### **FRONT VIEW**

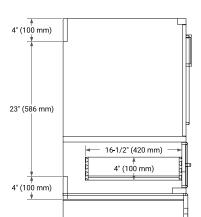


#### SIDE VIEW



# **PLAN VIEW**







### **OVERALL DIMENSIONS**

36.25" W x 22" D x 0.75" H

# **COUNTERTOP OPTIONS**



Carrara Marble

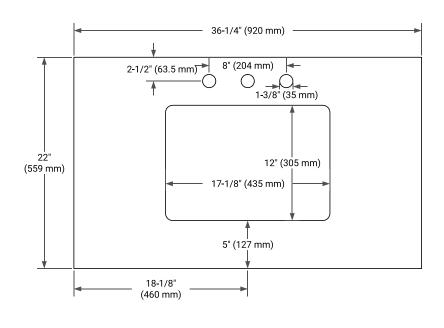
# **FEATURES**

- Solid countertop with mitered edges & seams
- Undermount white rectangular sink
- Pre-drilled for 8" widespread faucet

### **INCLUDED**

- Countertop
- Matching Backsplash
- Rectangle Sink

### COUNTERTOP PLAN VIEW



### **EDGE SIDE VIEW**

