# ARIEL

p

### BASE CABINET DIMENSIONS

66" W x 21.5" D x 34.5" H

FRONT VIEW

PLAN VIEW

21-1/2" (546 mm) 🗕 16-15/16" (430 mm) 🔶


16-1/4" (412 mm)



#### FEATURES


- Solid wood frame & plywood panels
- Dovetail drawers and joints
- Soft closing doors & drawers

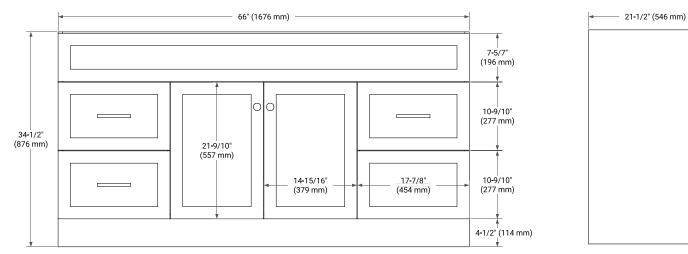
## HARDWARE FINISHES\*



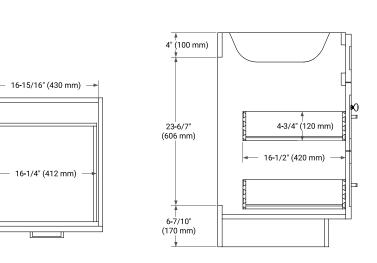
Hardware comes preinstalled with the illustrated option. Other finishes are available on our online store if you prefer a different one.

## AVAILABLE COLORS





# SIDE VIEW



29-3/10" (744 mm)