

BASE CABINET DIMENSIONS

36" W x 21.6" D x 34.5" H



FEATURES

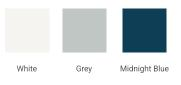
- Solid wood frame & plywood panels
- Dovetail drawers and joints
- Soft closing doors & drawers

HARDWARE FINISHES*



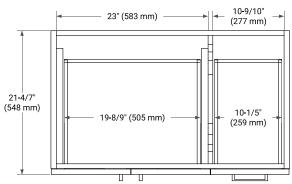
Hardware comes preinstalled with the illustrated option. Other finishes are available on our online store if you prefer a different one.

AVAILABLE COLORS

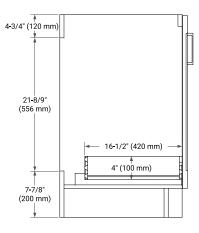


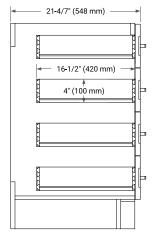
FRONT VIEW 36" (915 mm) 11**-**8/9" 11**-**8/9" (302 mm) (302 mm) 7-1/4" (185 mm) 7-1/4" (185 mm) 29-3/8" (746 mm) 34-1/2 7-1/4" (185 mm) (876 mm) 7-1/4" (185 mm) 4-15/16" (125 mm)

PLAN VIEW



SIDE VIEW







OVERALL DIMENSIONS

37" W x 22" D x 0.75" H

COUNTERTOP OPTIONS



Carrara Marble

COUNTERTOP PLAN VIEW

FEATURES

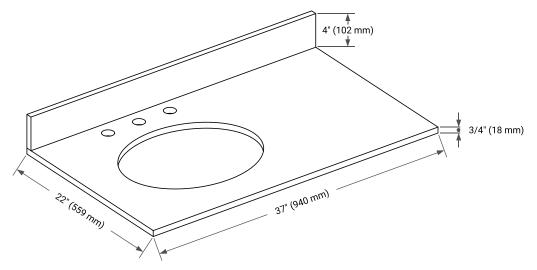
- Solid countertop with mitered edges & seams
- Undermount white oval sink
- Pre-drilled for 8" widespread faucet

INCLUDED

- Countertop
- Matching Backsplash
- Oval Sink

37" (940 mm) 2-1/2" (63.5 mm) 2-1/2" (63.5 mm) 1-3/8" (35 mm) 1-3/8" (35 mm) 1-3/8" (35 mm) 1-3/8" (330 mm) 13" (330 mm) 13" (330 mm) 14" (102 mm) 12-7/10" (322.5 mm) 12-7/10"

THREE DIMENSIONAL COUNTERTOP VIEW



EDGE SIDE VIEW