

BASE CABINET DIMENSIONS

60" W x 21.5" D x 33.5" H



FEATURES

- · Solid wood frame with engineered wood panels
- · Dovetail drawers and joints
- · Soft closing doors & drawers

HARDWARE FINISHES*

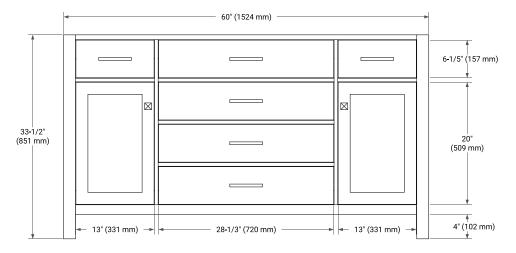


Hardware comes preinstalled with the illustrated option.
Other finishes are available on our online store if you prefer a different one.

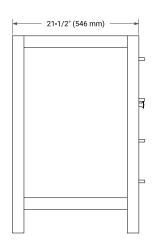
AVAILABLE COLORS



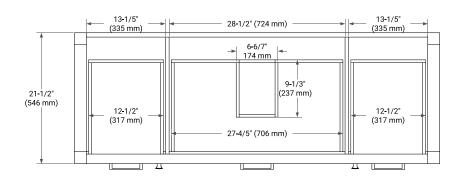
FRONT VIEW

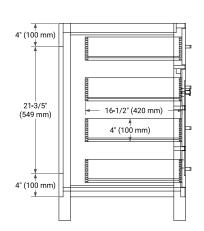


SIDE VIEW



PLAN VIEW







OVERALL DIMENSIONS

61" W x 22" D x 1.5" H

COUNTERTOP OPTIONS





Carrara Marble

White Quartz

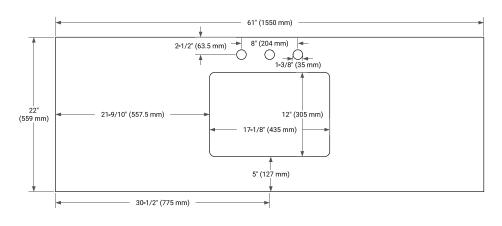
FEATURES

- Solid countertop with mitered edges & seams
- Undermount white rectangular sink
- Pre-drilled for 8" widespread faucet

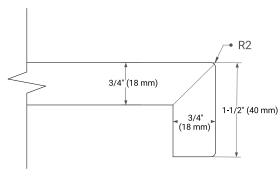
INCLUDED

- Countertop
- Matching Backsplash
- Rectangle Sink

COUNTERTOP PLAN VIEW



EDGE SIDE VIEW



THREE DIMENSIONAL COUNTERTOP VIEW

