

# **BASE CABINET DIMENSIONS**

42" W x 21.5" D x 33.5" H



# **FEATURES**

- · Solid wood frame with engineered wood panels
- · Dovetail drawers and joints
- · Soft closing doors & drawers

## **HARDWARE FINISHES\***

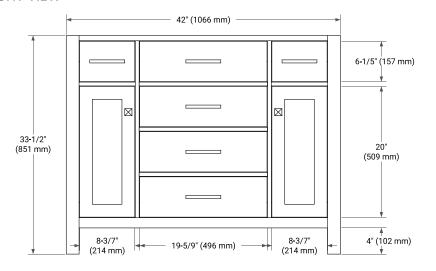


Hardware comes preinstalled with the illustrated option.
Other finishes are available on our online store if you prefer a different one.

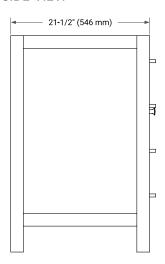
## **AVAILABLE COLORS**



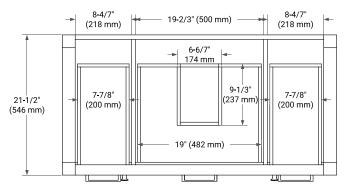
#### **FRONT VIEW**

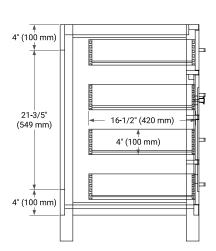


#### SIDE VIEW



#### **PLAN VIEW**







## **OVERALL DIMENSIONS**

43" W x 22" D x 1.5" H

## **COUNTERTOP OPTIONS**





Carrara Marble

White Quartz

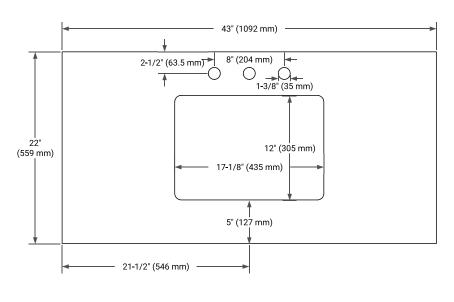
# **FEATURES**

- Solid countertop with mitered edges & seams
- Undermount white rectangular sink
- Pre-drilled for 8" widespread faucet

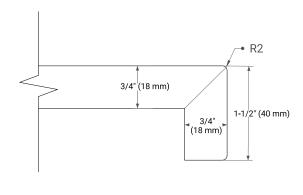
## **INCLUDED**

- Countertop
- Matching Backsplash
- Rectangle Sink

# COUNTERTOP PLAN VIEW



## **EDGE SIDE VIEW**



# THREE DIMENSIONAL COUNTERTOP VIEW

