

# **BASE CABINET DIMENSIONS**

42" W x 21.5" D x 34.5" H



# **FEATURES**

- · Solid wood frame & plywood panels
- Dovetail drawers and joints
- · Soft closing doors & drawers

## **HARDWARE FINISHES\***

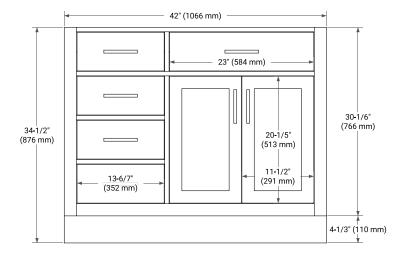


Hardware comes preinstalled with the illustrated option.
Other finishes are available on our online store if you prefer a different one.

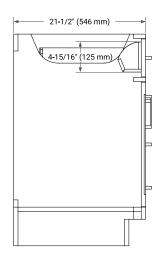
# **AVAILABLE COLORS**



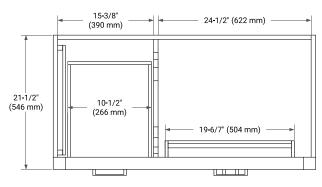
## **FRONT VIEW**



## SIDE VIEW



## **PLAN VIEW**



# 2-3/4" (70 mm) 6-1/10" (155 mm) 4-3/4" (120 mm) 7-1/2" (190 mm)



## **OVERALL DIMENSIONS**

43" W x 22" D x 1.5" H

## **COUNTERTOP OPTIONS**





Carrara Marble

White Quartz

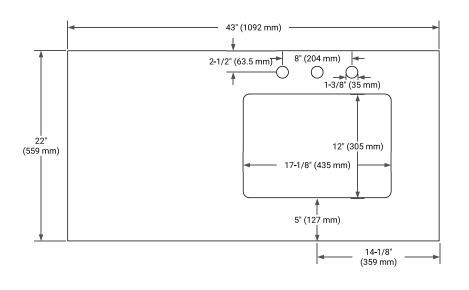
# **FEATURES**

- Solid countertop with mitered edges & seams
- Undermount white rectangular sink
- Pre-drilled for 8" widespread faucet

## **INCLUDED**

- Countertop
- Matching Backsplash
- Rectangle Sink

## COUNTERTOP PLAN VIEW



## **EDGE SIDE VIEW**

