ARIEL

W060S

. : 🤺	<i></i>	
		·


BASE CABINET DIMENSIONS

60" W x 21.75" D x 18" H

FEATURES

- Solid wood frame & plywood panels
- Dovetail drawers and joints
- Soft closing doors & drawers

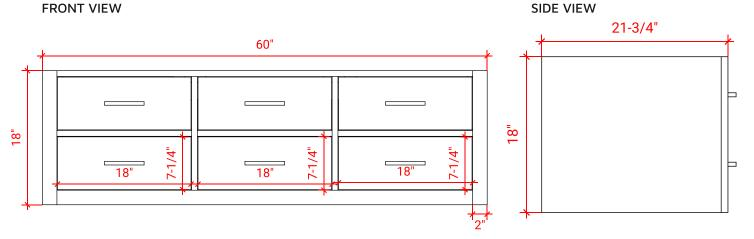
HARDWARE FINISHES



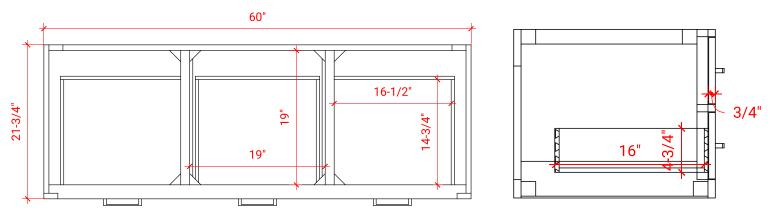
Polished Chrome

AVAILABLE COLORS





PLAN VIEW





OVERALL DIMENSIONS

61" W x 22" D x 1.5" H

COUNTERTOP OPTIONS



Carrara Marble



CW-061S-OVL-CT WQ-061S-OV

COUNTERTOP PLAN VIEW

FEATURES

• Solid countertop with mitered edges & seams

EDGE SIDE VIEW

- Undermount white oval sink
- Pre-drilled for 8" widespread faucet

INCLUDED

- Countertop
- Matching Backsplash
- Oval Sink

61"

THREE DIMENSIONAL COUNTERTOP VIEW

