

BASE CABINET DIMENSIONS

48" W x 21.5" D x 18" H



FEATURES

- · Solid wood frame & plywood panels
- Dovetail drawers and joints
- Soft closing doors & drawers

HARDWARE FINISHES*

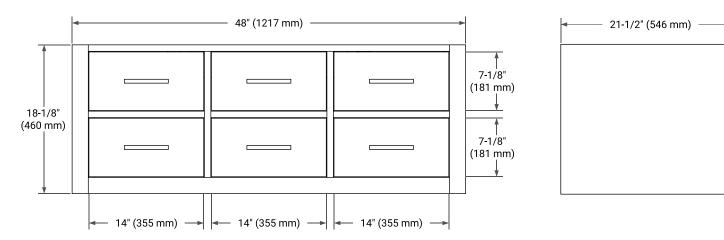


^{*} Hardware will come preinstalled. Other options are available in the store if you want a different finish.

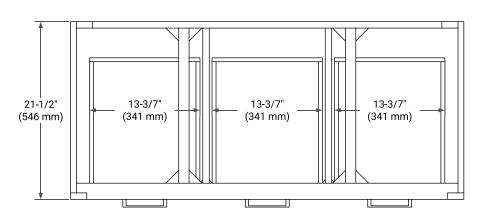
AVAILABLE COLORS

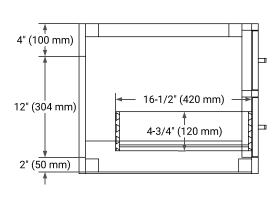


FRONT VIEW SIDE VIEW



PLAN VIEW







OVERALL DIMENSIONS

49" W x 22" D x 1.5" H

COUNTERTOP OPTIONS





Carrara Marble

White Quartz

FEATURES

- Solid countertop with mitered edges & seams
- Undermount white rectangular sink
- Pre-drilled for 8" widespread faucet

INCLUDED

- Countertop
- Matching Backsplash
- Rectangle Sink

COUNTERTOP PLAN VIEW

49" (1245 mm) 2-1/2" (63.5 mm) 12" (305 mm) 17-1/8" (435 mm) 5" (127 mm) 24-1/2" (622.5 mm)

EDGE SIDE VIEW

