

### **S048S**




### **BASE CABINET DIMENSIONS**

48" W x 21.5" D x 34.5" H

### **FEATURES**

- Solid wood frame & plywood panels
- Dovetail drawers and joints
- Soft closing doors & drawers

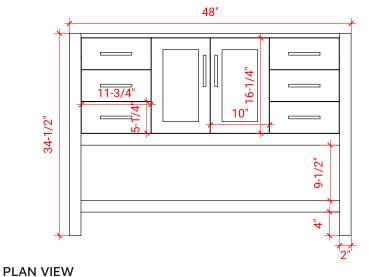
## HARDWARE FINISHES



### **AVAILABLE COLORS**

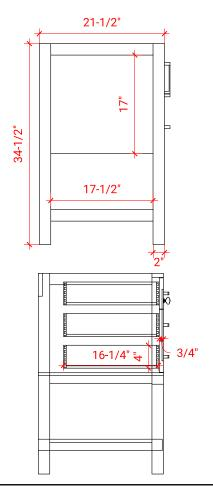


### FRONT VIEW



# 18-3/4" 18-3/4" 18-3/4"

### SIDE VIEW





### **OVERALL DIMENSIONS**

49" W x 22" D x 1.5" H

### **COUNTERTOP OPTIONS**







White Quartz WQ-049S-OVL-CT

### **FEATURES**

- Solid countertop with mitered edges & seams
- Undermount white oval sink
- Pre-drilled for 8" widespread faucet

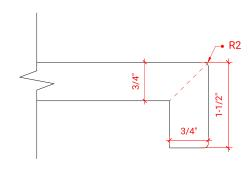
### **INCLUDED**

- Countertop
- Matching Backsplash
- Oval Sink

### COUNTERTOP PLAN VIEW

# 16-3/8" 16-1/4" 24-1/2"

### **EDGE SIDE VIEW**



### THREE DIMENSIONAL COUNTERTOP VIEW

