

## **BASE CABINET DIMENSIONS**


60" W x 21.5" D x 34.5" H



## **FEATURES**


- Solid wood frame & plywood panels
- · Dovetail drawers and joints
- · Soft closing doors & drawers

#### **HARDWARE FINISHES\***

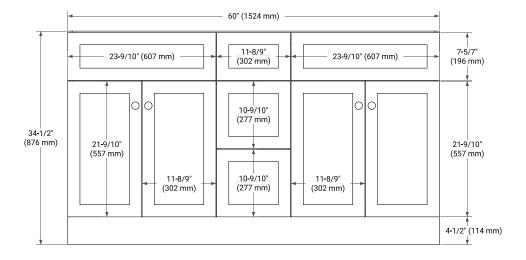


Hardware comes preinstalled with the illustrated option. Other finishes are available on our online store if you prefer a different one.

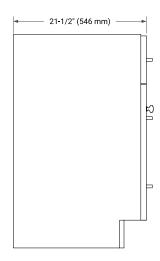
# **AVAILABLE COLORS**



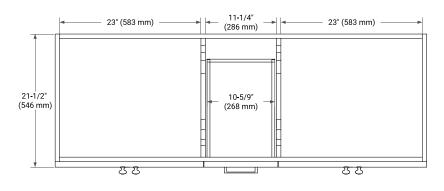
#### **FRONT VIEW**

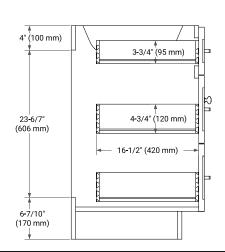


#### SIDE VIEW



#### **PLAN VIEW**







## **OVERALL DIMENSIONS**

61" W x 22" D x 1.5" H

## **COUNTERTOP OPTIONS**





Carrara Marble

White Quartz

## **FEATURES**

- Solid countertop with mitered edges & seams
- Undermount white rectangular sink
- Pre-drilled for 8" widespread faucet

## **INCLUDED**

- Countertop
- Matching Backsplash
- Rectangle Sinks

## COUNTERTOP PLAN VIEW

# **EDGE SIDE VIEW**

