

## **BASE CABINET DIMENSIONS**

36" W x 21.5" D x 34.5" H



## **FEATURES**

- · Solid wood frame & plywood panels
- · Dovetail drawers and joints
- Soft closing doors & drawers

#### **HARDWARE FINISHES\***

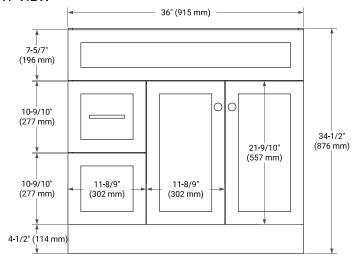


Hardware comes preinstalled with the Illustrated option.
Other finishes are available on our online store if you prefer a different one.

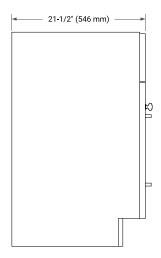
# **AVAILABLE COLORS**



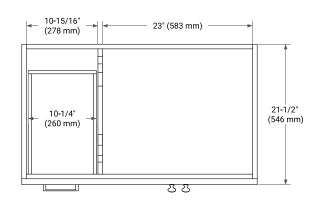
#### **FRONT VIEW**

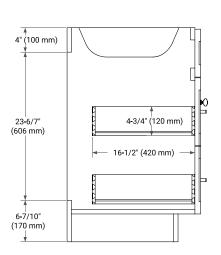


#### SIDE VIEW



#### **PLAN VIEW**







## **OVERALL DIMENSIONS**

37" W x 22" D x 0.75" H

## **COUNTERTOP OPTIONS**



Carrara Marble

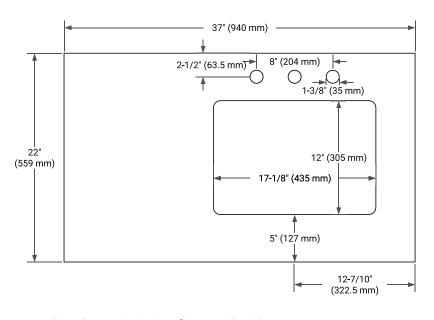
# **FEATURES**

- Solid countertop with mitered edges & seams
- Undermount white rectangular sink
- Pre-drilled for 8" widespread faucet

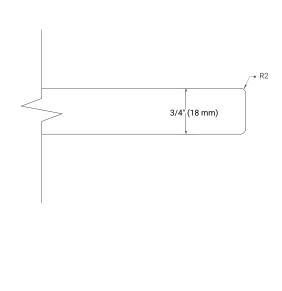
## **INCLUDED**

- Countertop
- Matching Backsplash
- Rectangle Sink

## COUNTERTOP PLAN VIEW



## **EDGE SIDE VIEW**



# THREE DIMENSIONAL COUNTERTOP VIEW

