

### **BASE CABINET DIMENSIONS**

36" W x 21.5" D x 34.5" H



### **FEATURES**


- Solid wood frame & plywood panels
- · Dovetail drawers and joints
- · Soft closing doors & drawers

#### HARDWARE FINISHES\*

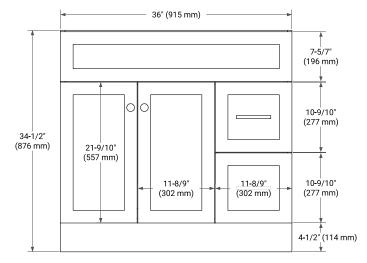


Hardware comes preinstalled with the illustrated option. Other finishes are available on our online store if you prefer a different one.

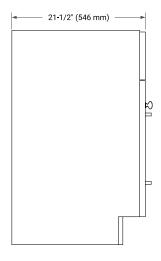
# **AVAILABLE COLORS**



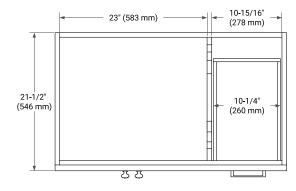
## **FRONT VIEW**

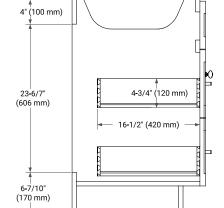


### **SIDE VIEW**



#### **PLAN VIEW**







### **OVERALL DIMENSIONS**

37" W x 22" D x 0.75" H

### **COUNTERTOP OPTIONS**



Carrara Marble

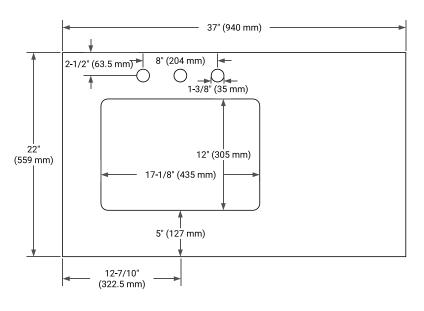
# **FEATURES**

- Solid countertop with mitered edges & seams
- Undermount white rectangular sink
- Pre-drilled for 8" widespread faucet

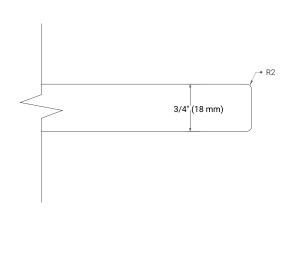
## **INCLUDED**

- Countertop
- Matching Backsplash
- Rectangle Sink

### COUNTERTOP PLAN VIEW



### **EDGE SIDE VIEW**



## THREE DIMENSIONAL COUNTERTOP VIEW

