

#### **BASE CABINET DIMENSIONS**


42" W x 21.5" D x 34.5" H



### **FEATURES**

- · Solid wood frame & plywood panels
- · Dovetail drawers and joints
- Soft closing doors & drawers

## **HARDWARE FINISHES\***



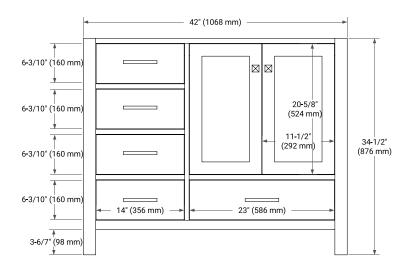
Hardware comes preinstalled with the illustrated option.

Other finishes are available on our online store if you prefer a different one.

#### **AVAILABLE COLORS**

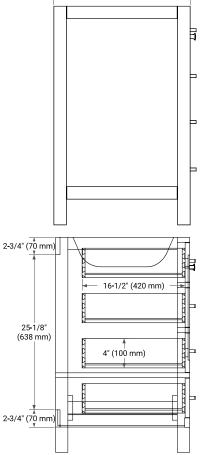


#### **FRONT VIEW**

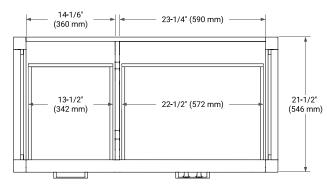


# **◄** 21-1/2" (546 mm)

SIDE VIEW



#### **PLAN VIEW**





# **OVERALL DIMENSIONS**

43" W x 22" D x 0.75" H

# **COUNTERTOP OPTIONS**



Carrara Marble

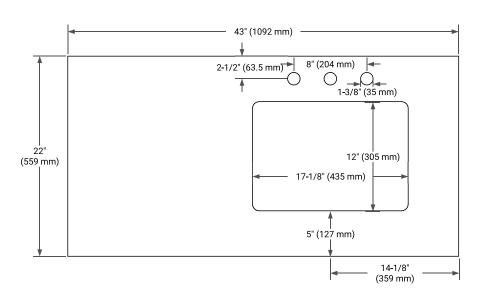
# **FEATURES**

- Solid countertop with mitered edges & seams
- Undermount white rectangular sink
- Pre-drilled for 8" widespread faucet

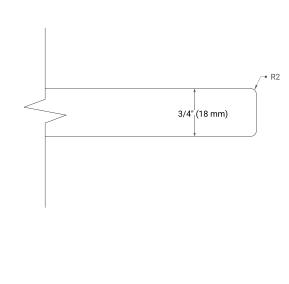
### **INCLUDED**

- Countertop
- Matching Backsplash
- Rectangle Sink

# COUNTERTOP PLAN VIEW



#### **EDGE SIDE VIEW**



# THREE DIMENSIONAL COUNTERTOP VIEW

