

## **BASE CABINET DIMENSIONS**


42" W x 21.5" D x 34.5" H



## **FEATURES**

- Solid wood frame & plywood panels
- Dovetail drawers and joints
- · Soft closing doors & drawers

## **HARDWARE FINISHES\***



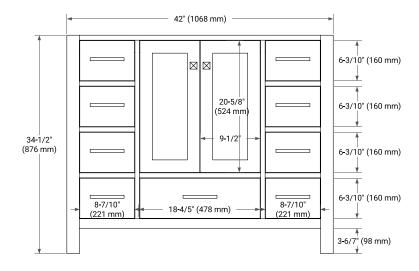
Hardware comes preinstalled with the illustrated option. Other finishes are available on our online store if you prefer a different one.

#### **AVAILABLE COLORS**

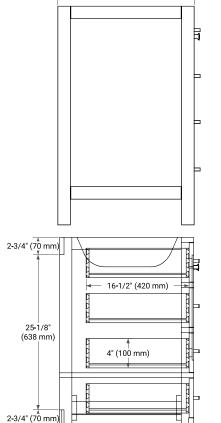


— 21**-**1/2" (546 mm) -

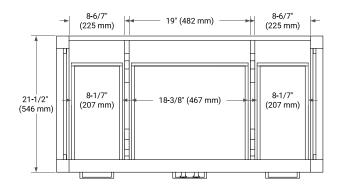
#### **FRONT VIEW**



#### SIDE VIEW



## **PLAN VIEW**





# **OVERALL DIMENSIONS**

43" W x 22" D x 0.75" H

# **COUNTERTOP OPTIONS**



Carrara Marble

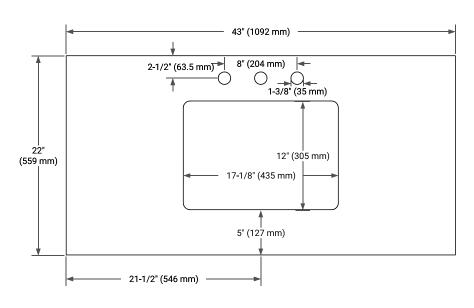
# **FEATURES**

- Solid countertop with mitered edges & seams
- Undermount white rectangular sink
- Pre-drilled for 8" widespread faucet

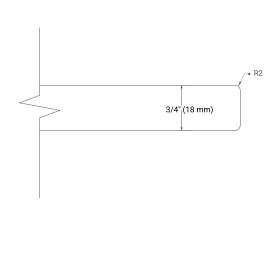
## **INCLUDED**

- Countertop
- Matching Backsplash
- Rectangle Sink

# COUNTERTOP PLAN VIEW



## **EDGE SIDE VIEW**



# THREE DIMENSIONAL COUNTERTOP VIEW

