

R048S



BASE CABINET DIMENSIONS

48" W x 21.5" D x 34.5" H

FEATURES

- Solid wood frame & plywood panels
- Dovetail drawers and joints
- Soft closing doors & drawers

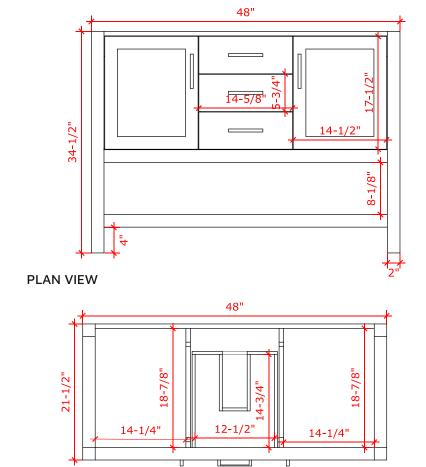
HARDWARE FINISHES



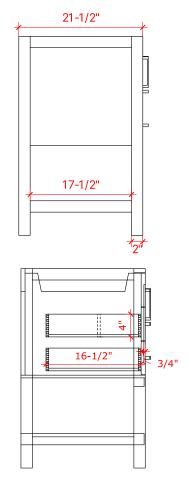
AVAILABLE COLORS



FRONT VIEW



SIDE VIEW





OVERALL DIMENSIONS

49" W x 22" D x 1.5" H

COUNTERTOP OPTIONS







White Quartz WQ-049S-OVL-CT

FEATURES

- Solid countertop with mitered edges & seams
- Undermount white oval sink
- Pre-drilled for 8" widespread faucet

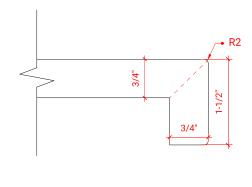
INCLUDED

- Countertop
- Matching Backsplash
- Oval Sink

COUNTERTOP PLAN VIEW

16-3/8" 16-1/4" 24-1/2"

EDGE SIDE VIEW



THREE DIMENSIONAL COUNTERTOP VIEW

