

# **BASE CABINET DIMENSIONS**

36" W x 21.6" D x 34.5" H



# **FEATURES**

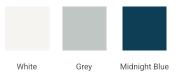
- Solid wood frame & plywood panels
- · Dovetail drawers and joints
- Soft closing doors & drawers

# HARDWARE FINISHES\*



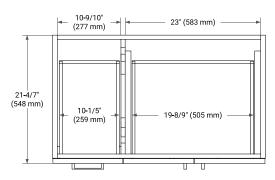
Hardware comes preinstalled with the illustrated option. Other finishes are available on our online store if you prefer a different one.

# **AVAILABLE COLORS**

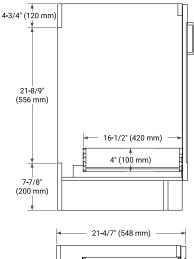


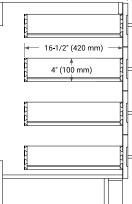
#### FRONT VIEW 36" (915 mm) 11-8/9" 11-8/9" (302 mm) (302 mm) 7-1/4" (185 mm) 7-1/4" (185 mm) 29-3/8" (746 mm) 34-1/2" (876 mm) 7-1/4" (185 mm) 7-1/4 (185 mm) . 4-15/16" (125 mm)

### PLAN VIEW



## SIDE VIEW







# **OVERALL DIMENSIONS**

37" W x 22" D x 1.5" H

# COUNTERTOP OPTIONS



Carrara Marble White Quartz

# COUNTERTOP PLAN VIEW

# **FEATURES**

- Solid countertop with mitered edges & seams
- Undermount white oval sink
- Pre-drilled for 8" widespread faucet

# INCLUDED

- Countertop
- Matching Backsplash
- Oval Sink

