

# **BASE CABINET DIMENSIONS**


30" W x 21.6" D x 34.5" H



# **FEATURES**

- Solid wood frame & plywood panels
- Dovetail drawers and joints
- Soft closing doors & drawers

#### HARDWARE FINISHES\*



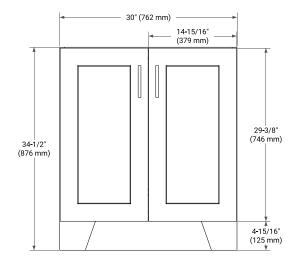
Hardware comes preinstalled with the illustrated option.

Other finishes are available on our online store if you prefer a different one.

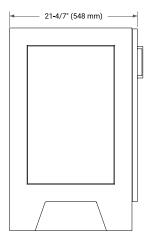
# **AVAILABLE COLORS**



#### **FRONT VIEW**

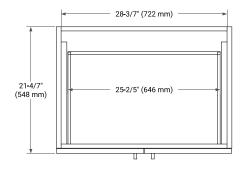


#### SIDE VIEW



# 

# **PLAN VIEW**





#### **OVERALL DIMENSIONS**

30.5" W x 22" D x 1.5" H

#### **COUNTERTOP OPTIONS**





Carrara Marble

White Quartz

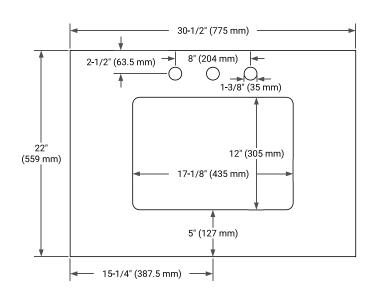
# **FEATURES**

- Solid countertop with mitered edges & seams
- Undermount white rectangular sink
- Pre-drilled for 8" widespread faucet

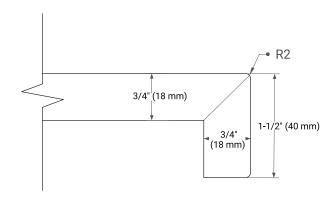
#### **INCLUDED**

- Countertop
- Matching Backsplash
- Rectangle Sink

#### COUNTERTOP PLAN VIEW



#### **EDGE SIDE VIEW**



# THREE DIMENSIONAL COUNTERTOP VIEW

