

# **Q060S**



# **BASE CABINET DIMENSIONS**

60" W x 21.75" D x 34.5" H

# **FEATURES**

- Solid wood frame & plywood panels
- Dovetail drawers and joints
- Soft closing doors & drawers

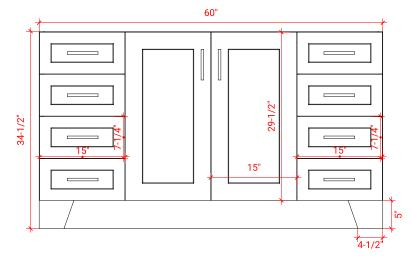
# HARDWARE FINISHES



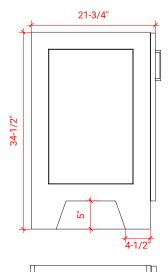
# **AVAILABLE COLORS**



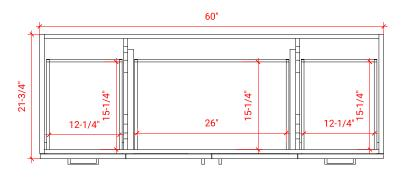
#### FRONT VIEW

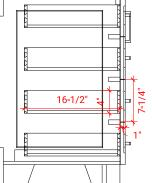


#### SIDE VIEW



#### **PLAN VIEW**







# **OVERALL DIMENSIONS**

61" W x 22" D x 1.5" H

# **COUNTERTOP OPTIONS**







White Quartz WQ-061S-OVL-CT

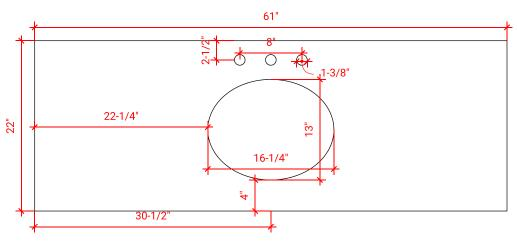
# **FEATURES**

- Solid countertop with mitered edges & seams
- Undermount white oval sink
- Pre-drilled for 8" widespread faucet

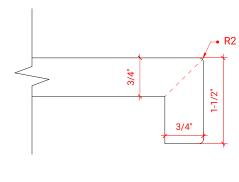
# **INCLUDED**

- Countertop
- Matching Backsplash
- Oval Sink

#### **COUNTERTOP PLAN VIEW**



#### **EDGE SIDE VIEW**



#### THREE DIMENSIONAL COUNTERTOP VIEW

