# ARIEL

# A061S




# **BASE CABINET DIMENSIONS**

60" W x 21.5" D x 34.5" H

# **FEATURES**

- Solid wood frame & plywood panels
- Dovetail drawers and joints
- Soft closing doors & drawers

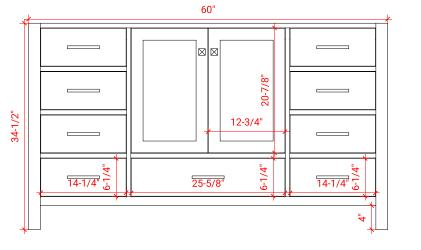
## HARDWARE FINISHES



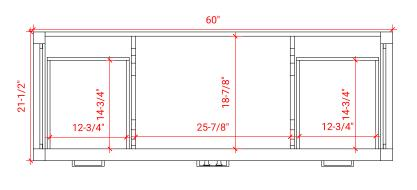
Polished Chrome

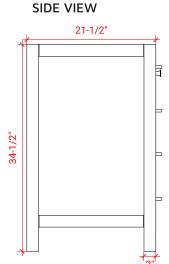
# AVAILABLE COLORS

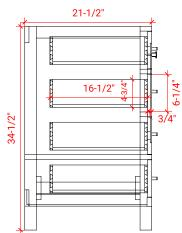




#### PLAN VIEW







## FRONT VIEW

www.arielbath.com

# OVERALL DIMENSIONS

61" W x 22" D x 1.5" H

# COUNTERTOP OPTIONS



Carrara Marble CW-061S-REC-CT



#### COUNTERTOP PLAN VIEW

# FEATURES

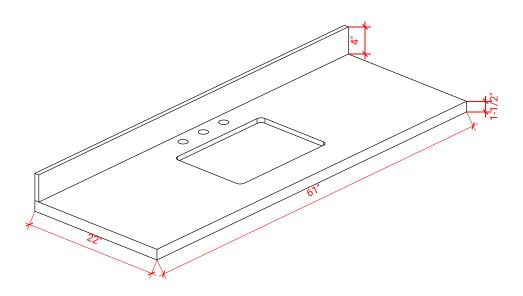
- Solid countertop with mitered edges & seams
- Undermount white rectangular sink
- Pre-drilled for 8" widespread faucet

#### INCLUDED

- Countertop
- Matching Backsplash
- Rectangle Sink

# 61"

#### THREE DIMENSIONAL COUNTERTOP VIEW



#### www.arielbath.com

#### EDGE SIDE VIEW