

BASE CABINET DIMENSIONS


54" W x 21.5" D x 34.5" H



FEATURES

- · Solid wood frame & plywood panels
- · Dovetail drawers and joints
- Soft closing doors & drawers


HARDWARE FINISHES*



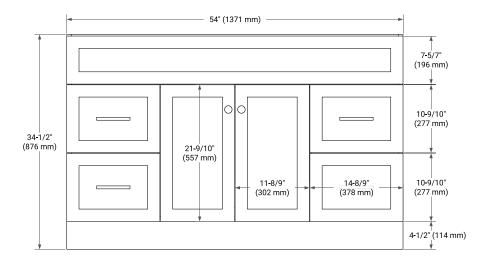
Hardware comes preinstalled with the illustrated option.

Other finishes are available on our online store if you prefer a different one.

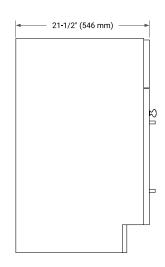
AVAILABLE COLORS



FRONT VIEW



SIDE VIEW



PLAN VIEW

