ARIEL

F048S




BASE CABINET DIMENSIONS

48" W x 21.5" D x 34.5" H

FEATURES

- Solid wood frame & plywood panels
- Dovetail drawers and joints
- Soft closing doors & drawers

HARDWARE FINISHES

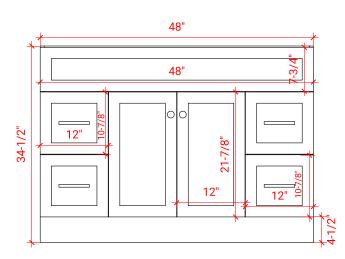


Polished Chrome

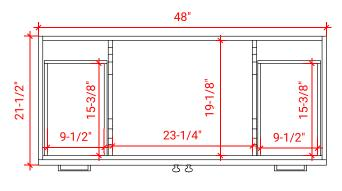
AVAILABLE COLORS

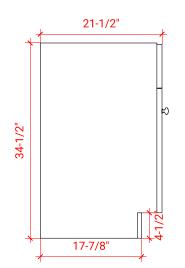


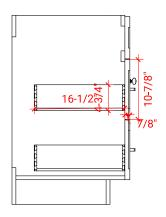
SIDE VIEW



PLAN VIEW







FRONT VIEW

R2

OVERALL DIMENSIONS

49" W x 22" D x 1.5" H

COUNTERTOP OPTIONS





Carrara Marble CW-049S-REC-CT

COUNTERTOP PLAN VIEW

White Quartz WQ-049S-REC-CT

FEATURES

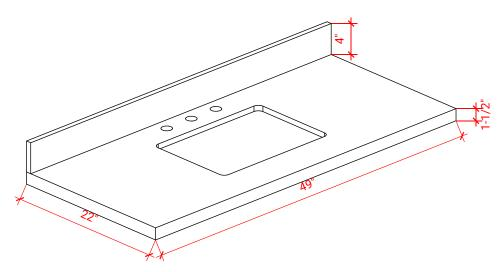
- Solid countertop with mitered edges & seams
- Undermount white rectangular sink
- Pre-drilled for 8" widespread faucet

INCLUDED

- Countertop
- Matching Backsplash
- Rectangle Sink

49" 49" 16" 16" 10" 17-1/4" 17-1/4" 17-1/4"

THREE DIMENSIONAL COUNTERTOP VIEW



www.arielbath.com

EDGE SIDE VIEW