HCL115 / HCP115 • 15" Clear Ice Machine









Integrated Solid







BrightShield protects against viruses, bacteria, mold, & mildew. Available on select models.

Key Features

- Industry Leading: BrightShield antimicrobial lighting creates a clean environment for ice **select models
- Daily ice production of up to 55 lb of ice
- Up to 25 lb in ice storage capacity
- Clear ice cube dimensions: 7/8" W x 7/8" H x 7/8" L
- Clear ice cube fullness can be adjusted
- Silent setting temporarily suspends ice making for 3 hours
- Digital Touch Pad Control
- Indicator alert notifies user when cleaning is needed
- Easy clean process only lasts 45 minutes
- White interior

- Bright white LED lighting (on non-BrightShield models)
- Clear heavy duty ice scoop included
- Drain required
- Factory installed drain pump model recommended if a gravity drain is not accessible
- Integrated model requires 3/4" custom door panel and handle (not supplied by U-Line)
- Stainless steel handle (1/8" diameter)
- Field reversible door is shipped right-hand hinged
- Built-in or freestanding
- Four adjustable leveling legs

Model Details

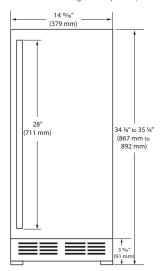
Model	Voltage/Hz	Door Swing	Pump	Finish	Shipping Weight
UHCL115-SS01A	115 / 60	Field Reversible	-	Stainless Solid	95 lb
UHCP115-SS01A	115 / 60	Field Reversible	Pump Included	Stainless Solid	101 lb
UHCP115-SS81A **BrightShield Lighting	115 / 60	Field Reversible	Pump Included	Stainless Solid	101 lb
UHCL115-IS01A	115 / 60	Field Reversible	-	Integrated Solid	92 lb
UHCP115-IS01A	115 / 60	Field Reversible	Pump Included	Integrated Solid	98 lb
UHCP115-IS81A **BrightShield Lighting	115 / 60	Field Reversible	Pump Included	Integrated Solid	98 lb
UHCL115-BS01A	115 / 60	Field Reversible	-	Black Solid	95 lb
UHCP115-BS01A	115 / 60	Field Reversible	Pump Included	Black Solid	101 lb
UHCL115-WS01A	115 / 60	Field Reversible	-	White Solid	92 lb
UHCP115-WS01A	115 / 60	Field Reversible	Pump Included	White Solid	101 lb

Accessories

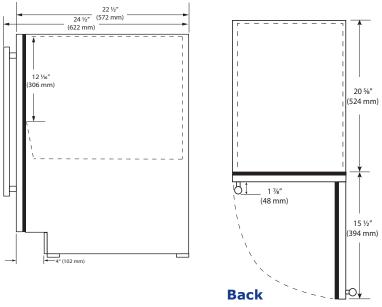
Model	Description	Finish	Shipping Weight
80-55667-00	Clear Ice Machine Cleaner	N/A	1 lb
ULAWATERHOOKUP	Braided Water Supply Line Kit	N/A	2 lb

Front

Dimensions shown apply to all finishes, including Integrated (INT) models with $\frac{3}{4}$ " integrated panel/frame installed.

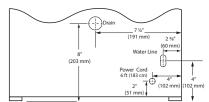


Side Top

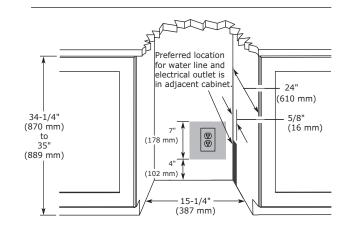


Specifications

Model HCL115/HCP115 Amps: Running 4 Amps: Ice Harvest 5.5 Control Type Digital Touch Pad Defrost Type N/A Dimensions: Product Depth 22 ½" / 572 mm Dimensions: Product Height 34 ½" to 35 ½" / 867 mm to 892 mm Dimensions: Product Width 14 ½16" / 379 mm ENERGY STAR N/A Ice Production Per Day 55 lb Ice Storage 25 lb Panel Height 30 ½" / 768 mm
Amps: Ice Harvest Control Type Digital Touch Pad Defrost Type N/A Dimensions: Product Depth 22 ½" / 572 mm Dimensions: Product Height 34 ½" to 35 ½" / 867 mm to 892 mm Dimensions: Product Width 14 ½" / 379 mm ENERGY STAR N/A Ice Production Per Day 55 lb Ice Storage 25 lb
Control Type Digital Touch Pad N/A Dimensions: Product Depth Dimensions: Product Height Dimensions: Product Width Dimensions: Product Width Lepth 14 15/16" / 379 mm N/A Ice Production Per Day Ice Storage Digital Touch Pad N/A 22 1/2" / 572 mm 34 1/8" to 35 1/8" / 867 mm to 892 mm N/A 15/16" / 379 mm Storage 25 lb
Defrost Type N/A Dimensions: Product Depth 22 ½" / 572 mm Dimensions: Product Height 34 ½" to 35 ½" / 867 mm to 892 mm Dimensions: Product Width 14 ½" / 379 mm ENERGY STAR N/A Ice Production Per Day 55 lb Ice Storage 25 lb
Dimensions: Product Depth 22 ½" / 572 mm Dimensions: Product Height 34 ½" to 35 ½" / 867 mm to 892 mm Dimensions: Product Width 14 ½½ / 379 mm ENERGY STAR N/A Ice Production Per Day 55 lb Ice Storage 25 lb
Dimensions: Product Height 34 1/8" to 35 1/8" / 867 mm to 892 mm Dimensions: Product Width 14 15/16" / 379 mm ENERGY STAR N/A Ice Production Per Day 55 lb Ice Storage 25 lb
Dimensions: Product Width 14 15/16" / 379 mm ENERGY STAR N/A Ice Production Per Day 55 lb Ice Storage 25 lb
ENERGY STAR N/A Ice Production Per Day 55 lb Ice Storage 25 lb
Ice Production Per Day 55 lb Ice Storage 25 lb
Ice Storage 25 lb
Panel Height 30 ¹ / ₄ " / 768 mm
Panel Thickness 3/4" / 20 mm
Panel Type Solid Panel
Panel Width 14 3/4" / 375 mm
Product Weight: Max 91 lb
Refrigerant Type R600a (1.76 oz)
Sabbath (Star K Certified) Yes



Cabinet Cut-Out



Warranty

- 1 Year (parts & labor) / 5 year sealed system (parts)
- + Additional 1 Year (parts & labor) warranty at no cost with product registration

See complete warranty for details



Installation Notes

- No additional clearance is needed for ventilation
- Do not obstruct front grille air flow





