

MURRO™ UNIVERSAL DESIGN WALL-HUNG LAVATORY WITH EVERCLEAN®

Style That Works Better

BARRIER FREE

VITREOUS CHINA

MURRO™ UNIVERSAL DESIGN WALL-HUNG LAVATORY WITH EVERCLEAN®

- · Vitreous china with EverClean
- Available with rear and sealed overflow
- · Recessed self-draining deck
- For concealed arm or wall support
- Shown with optional vitreous china shroud/ knee contact guard 0059.020EC available
- · ADA and TAS compliant
- **0954.004EC** Faucet holes on 102mm (4") Ctrs with overflow (Illustrated)
- □ 0954.123EC Faucet holes on 102mm (4") Ctrs with overflow
 - Extra right-hand hole
- □ 0954.121EC Faucet holes on 102mm (4") Ctrs with overflow
 - Extra left-hand hole
- □ 0954.904EC Faucet holes on 102mm (4") Ctrs less overflow
- 0958.008EC Faucet holes on 203mm (8") Ctrs with overflow
- □ 0958.908EC Faucet holes on 203mm (8") Ctrs less overflow
- □ 0955.001EC Center hole only with overflow
- ☐ 0955.123EC Center hole only with overflow
 - Extra right-hand hole
- □ 0955.121EC Center hole only with overflow
 - Extra left-hand hole
- □ 0955.901EC Center hole only less overflow

Nominal Dimensions:

520mm (20-1/2") deep, 540mm (21-1/4") wide

Bowl sizes:

394mm (15-1/2") wide, 343mm (13-1/2") front to back, 127mm (5") deep

 0059.020EC Shroud/Knee Contact Guard (Vitreous China with EverClean) (Must be specified separately)

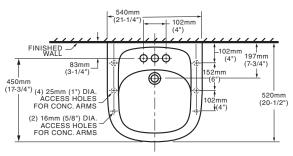
Compliance Certifications - Meets or Exceeds the Following Specifications:

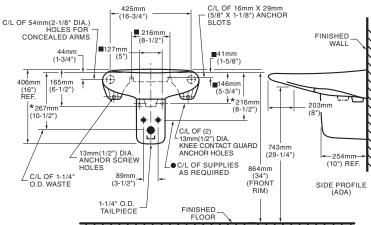
ASME A112.19.2 for Vitreous China Fixtures

To Be Specified: □ Color: □ White □ Optional Vitreous China Shroud/Knee Contact guard: 0059.020EC □ Faucet*: □ Faucet Finish: □ Supplies: □ 1-1/4" Trap: □ Nipple:



SEE REVERSE FOR ADDITIONAL ROUGHING-IN DIMENSIONS





NOTES:

- LOOSE KEY ANGLE STOPS, LESS WALL ESCUTCHEONS. SUPPLIES REQUIRED.
- * DIMENSIONS SHOWN FOR LOCATION OF SUPPLIES AND "P" TRAP ARE SUGGESTED. SHROUD/KNEE CONTACT GUARD 0059.020EC NOT INCLUDED AND
- SHROUD/KNEE CONTACT GUARD 0059.020EC NOT INCLUDED AND MUST BE ORDERED SEPARATELY.
- SUITABLE FOR REINFORCEMENT ONLY, ACTUAL DIMENSIONS MUST BE TAKEN FROM FIXTURE.

FITTINGS NOT INCLUDED AND MUST BE ORDERED SEPARATELY. PROVIDE SUITABLE REINFORCEMENT FOR ALL WALL SUPPORTS. INSTALLATION INSTRUCTIONS SUPPLIED WITH LAVATORY. IMPORTANT: Dimensions of fixtures are nominal and may vary within the range of tolerances established by ANSI Standard A112.19.2. These measurements are subject to change or cancellation. No responsibility is assumed for use of superseded or voided pages.



C-1

MEETS THE AMERICANS WITH DISABILITIES ACT GUIDE-LINES AND ANSI A117.1 ACCESSIBLE AND USABLE BUILDINGS AND FACILITIES - CHECK LOCAL CODES.

Top of front rim mounted 864mm (34") from finished floor.

^{*} See faucet section for additional models available



MURRO™ UNIVERSAL DESIGN WALL-HUNG LAVATORY WITH EVERCLEAN®

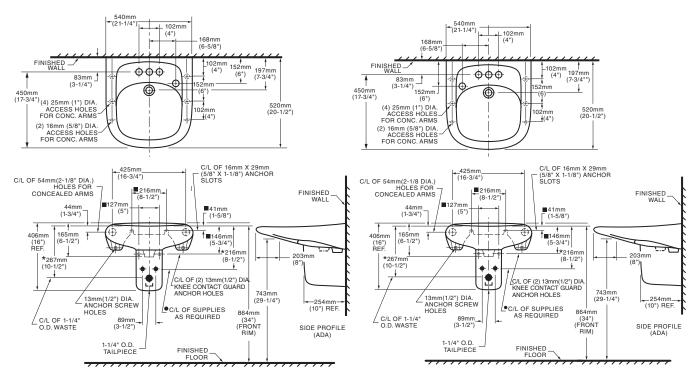
Style That Works Better

VITREOUS CHINA

BARRIER FREE

0954.123EC 4" Ctrs Extra Right Hand Hole

0954.121EC 4" Ctrs Extra Left Hand Hole



0955.123EC Center Hole With Extra Right Hand Hole

0955.121EC Center Hole With Extra Left Hand Hole

