1.1







#### **GENERAL PRODUCT INFORMATION:**



This product is suitable for damp locations.

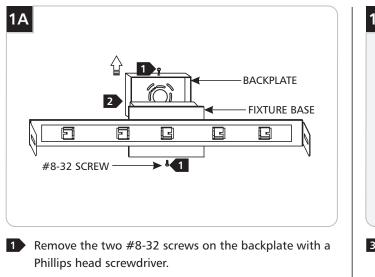
This product can mount to either a 4" square electrical box with round plaster ring or an octagon electrical box.

This product can be dimmed with a standard incandescent dimmer.

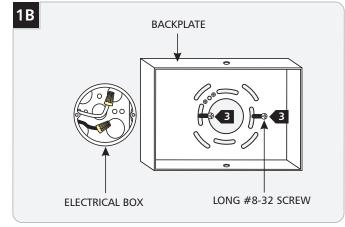
#### CAUTION-RISK OF FIRE

This product requires installation by a qualified electrician. Before installing be sure to read all instructions and DISCONNECT POWER TO THE ELECTRICAL BOX.

#### Install the Backplate

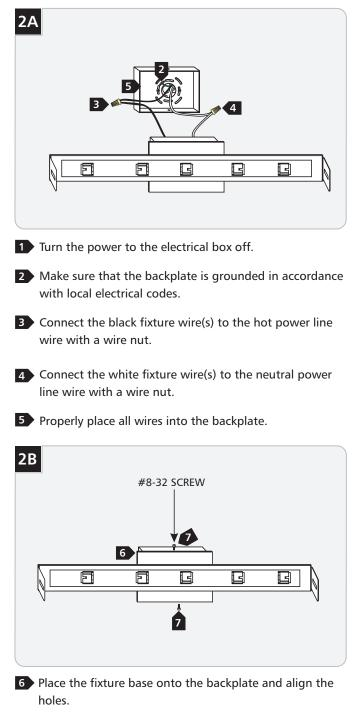


2 Remove the backplate from the fixture base.



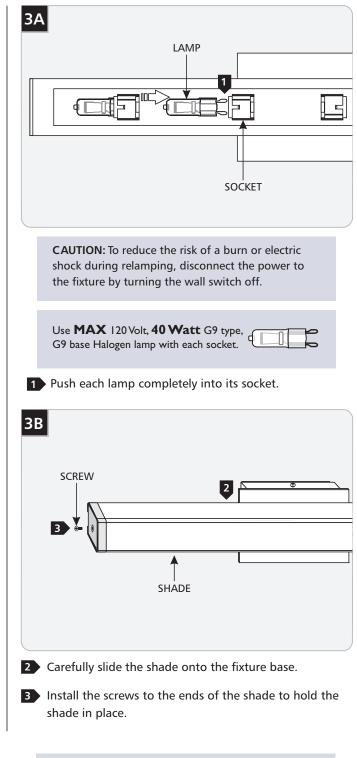
Mount the backplate to the electrical box with two long #8-32 screws.

## **Connect the Power**



**7** Replace and tighten the #8-32 screws.

# Install the Lamps and Shade



### SAVE THESE INSTRUCTIONS!



© 2008 Tech Lighting, L.L.C. All rights reserved. The "Tech Lighting" graphic is a registered trademark of Tech Lighting, L.L.C. Tech Lighting reserves the right to change specifications for product improvements without notification. A Generation Brands Company