

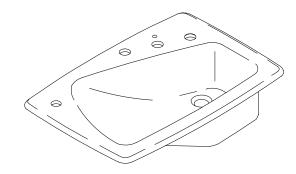
LADY VANITY ™

COUNTERTOP LAVATORY

K-2170

FEATURES

- 28" x 19"
- Vitreous china
- Self-rimming
- 8" centers for swing spout and spray (K-2107-8S), 8" centers (K-2170-8), 4" centers (K-2170-4), or singlehole (K-2170-1)
- With overflow
- With sealant



CODES/STANDARDS APPLICABLE

Specified model meets or exceeds the following:

- ASME/ANSI A112.19.2M
- IAPMO/UPC
- Canadian Standards Association (CSA)
- State of Massachusetts

COLORS/FINISHES

- 0 White
- Other Refer to Fixtures Price Book for additional colors

Accessories:

- CP Polished Chrome
- Other Refer to Faucets Price Book for additional finishes

SPECIFIED MODEL:

Model	Description	Description Colors/Finishe	
K-2170-8S	8" centers lavatory for swing spout and spray	□0 White	□Other
K-2170-8	8" centers lavatory	□0 White	□Other
K-2170-4	4" centers lavatory	□0 White	□Other
K-2170-1	Single-hole lavatory	□0 White	□Other

Required Accessories (for K-2170-8S only)				
K-6249-4	Flair ™ lever lavatory faucet OR	□СР	□Other	
K-6956-2	Alterna ™ lavatory faucet OR	□СР	□Other	
K-7449-K	Triton ™/Finesse ™ lavatory base faucet*	□СР	□Other	
*Requires handle kit, refer to Faucets Price Book for additional information.				

Recommended Accessories			
K-8998	Trap	□СР	□Other

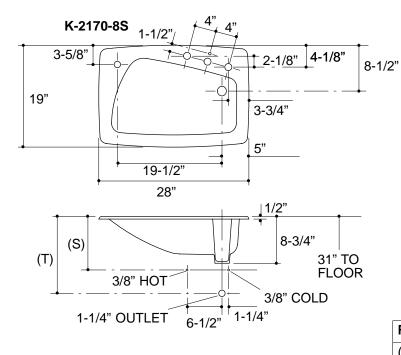
PRODUCT SPECIFICATION:

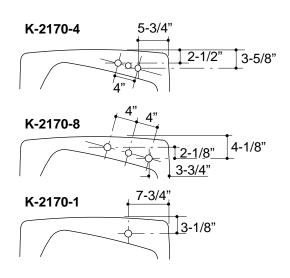
The self-rimming lavatory shall be 28" in length, and 19" in width. Lavatory shall be made of vitreous china. Lavatory shall have 8" centers for swing spout and spray (K-2170-8S), 8" centers (K-2170-8), 4" centers (K-2170-4) or single-hole (K-2170-1) drilling. Lavatory shall include overflow. Lavatory shall include sealant. Lavatory shall be Kohler Model K-2170-_____-____.

LADY VANITY™

PRODUCT INFORMATION

Fixture*:	Fixture*:		basin area		water depth	
Lavatory				23" x 14"		5-1/4"
Outlet		1-3/4" D.				
* Approximate measurements for comparison only.						
Holes	K-2	170-1	K-21	70-4	K-2107-8	K-2107-8S
Spout	1-3/	8" D.	1-1/4	l" D.	1-1/4" D.	1-3/8" D.
Faucet			1-1/4	l" D.	1-3/8" D.	1-3/8" D.
Lift rod						9/16" D.
Soap dispenser 1-1/4" D.					1-1/4" D.	
Included Components:						
Adhesive sealant 63034				63034		
Cutout template 101090				101090-7		





.9>116

Roughing-In Notes

- (T) Pop-up drain 14-3/8".
- (S) 10" (Based on 12" riser which may require cutting).

PRODUCT DIAGRAM

