

## SPECIFICATIONS FOR CERAMIC SHOWER ONLY SETS

# Model 120091

### Description

- Single lever handle shower only set
- Chrome-plated finish
- All brass construction
- P-Type pressure balancing mechanism with integral check-stops
- Wear-resistant ceramic disc cartridge
- Cartridge is reversible for back-to-back installations
- Includes color-matched showerhead
- Includes plastic rough-in plate
- 1/2" IPS connections

### Performance

Designed to provide 2.5 GPM at 80 PSI showerhead performance

### Compliance


- Designed to comply with requirements of ASME A112.18.1
- Meets or exceeds ASSE 1016 performance standards
- Meets or exceeds CSA B125
- Complies with ADA (Americans with Disabilities Act)

### Listings

- IAPMO (International Association of Plumbing & Mechanical Officials)
- cUPC (Uniform Plumbing Code & Canadian Uniform Plumbing Code)
- CSA-US (Canadian Standards Association-US)

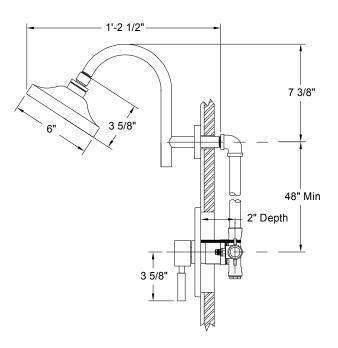
### Warranty

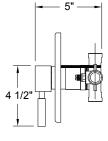
• Limited Lifetime Warranty Refer to Premier Faucet warranty program for further details and restrictions.

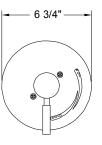


# Model 120091

Single Lever Handle Shower Only Set Chrome-Plated Finish Pressure Balancing 1/2" IPS Connections

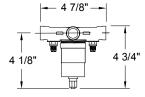






### All Dimensions are Nominal





For additional information, contact Premier Faucet at 866-745-4010 or visit our website at www.premierfaucet.com.