

PENNINGTON_{TM}

Features

- Vitreous china
- Self-rimming
- Single-hole drilling
- ADA compliant when installed in a 21" (53.3 cm) minimum depth countertop
- Optional soap dispenser hole on left (-L) or right (-R)
- With or without overflow
- 20-1/4" (51.4 cm) x 17-1/2" (44.5 cm)

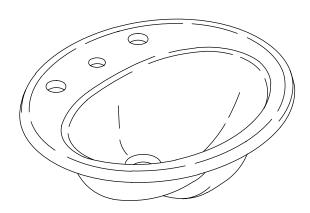
Codes/Standards Applicable

Specified model meets or exceeds the following:

- ADA
- ASME A112.19.2
- CABO/ANSI A117.1
- IAPMO/UPC
- · Listed in State of Massachusetts
- CSA International

COUNTERTOP LAVATORY K-2196

ADA



Colors/Finishes

- 0: White
- Other: Refer to Price Book for additional colors/finishes

Accessories:

• CP: Polished Chrome

Specified Model

Model	odel Description		Colors/Finishes	
K-2196-1N	Single-hole drilling; less overflow	□ 0 White	☐ Other	
K-2196-1K	Single-hole drilling; less overflow; with soap dispenser hole on right	□ 0 White	☐ Other	
K-2196-1F	Single-hole drilling; less overflow; with soap dispenser hole on left	□ 0 White	☐ Other	
K-2196-1	Single-hole drilling; with overflow; less soap dispenser hole	□ 0 White	☐ Other	
K-2196-1L	Single-hole drilling; with overflow; with soap dispenser hole on left	□ 0 White	☐ Other	
K-2196-1R	Single-hole drilling; with overflow; with soap dispenser hole on right	□ 0 White	☐ Other	

Recommende	d Accessory	
K-8998	P-Trap	□ CP

Product Specification

The self-rimming lavatory shall be 20-1/4" (51.4 cm) in length, and 17-1/2" (44.5 cm) in width. Lavatory shall be made of vitreous china. Lavatory shall have single-hole drilling (-1). Lavatory shall be ADA compliant when installed in a 21" (53.3 cm) minimum depth countertop. Lavatory shall feature optional soap dispenser hole (-L, left or -R, right). Lavatory shall be Kohler Model K-2196-_____-

PENNINGTON_{TM}

Technical Information

ADA compliant			
Mexico products have an M after the first sequence of numbers (such as K-12345 M)			
Fixture*:		basin area	water depth
Lavatory		16" (40.6 cm) x 11" (27.9 cm)	4" (10.2 cm)
Outlet	1-3/4" D. (4.4 cm)		
* Approximate measurements for comparison only			

Approxim	iate meast	irements it	or compa	inson only.

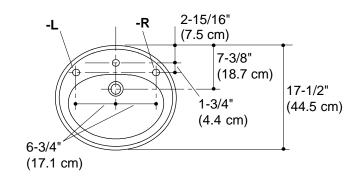
Holes	Spout	Faucet	Soap dispenser
	1-3/8" D. (3.5 cm)		1-1/4" D. (3.2 cm)

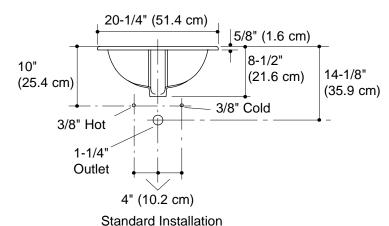
Included Components:	
Cutout template	1002970-7

Installation Notes

Install this product according to the installation guide.

NOTICE: Countertop manufacturer or cutter **must** use the cutout template provided with the product, or a current one provided by Kohler Co. (call 1-800-4-KOHLER). Kohler Co. is not responsible for cutout errors when the incorrect cutout template is used.





3" 24" (61 cm) (7.6 cm) 32" (81.3 cm) Min. 8" 34" (86.4 cm) (20.3 cm) Max. Min. (15.2 cm) 27" (68.8 cm) (22.9 cm) Min. Recommended ADA Installation

Product Diagram

