

SPECIFICATIONS

Available Colors & Finish

• Brushed Nickel (BN)

• Chrome

8" DANZE 350 SHOWERHEAD

Description

- Metal ball joint for angle adjustment of showerhead
- Easy clean jets
- · Solid brass construction
- With 60 jets

Flow & Valving

• See Chart

Flow Rate

• Conforms to Energy Policy Act of 1992 - maximum flow rate at 80psi of 2.5gpm.

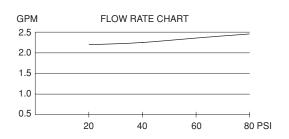
Standards

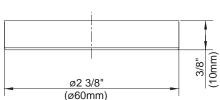
- Listed IAPMO/UPC
- CSA B125
- Energy policy act of 1992

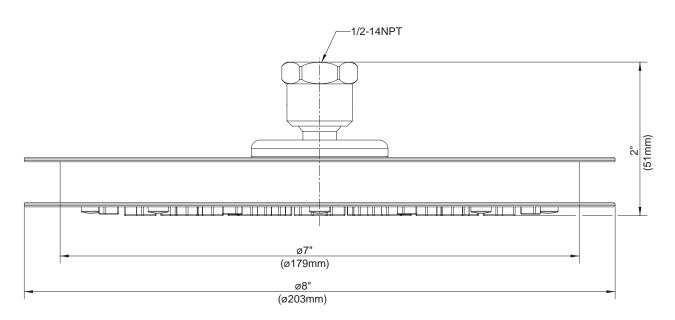
Warranty

Danze products are covered by a manufacturer's limited "lifetime" warranty for manufacturing defects.









Specific Features: _____ Submitted Model No.: _____