

BEFORE YOU BEGIN YOUR INSTALLATION:

SIDE SPRAY INSTALLATION

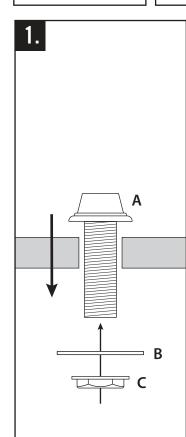
Contemporary Model # 3025 Traditional Model # 4025 Yorktown Model #8525



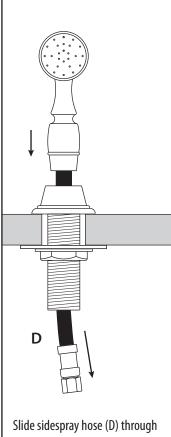
Turn off water supply.



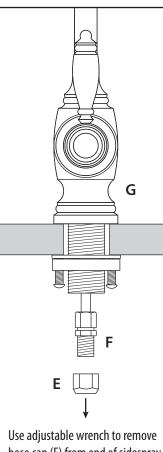




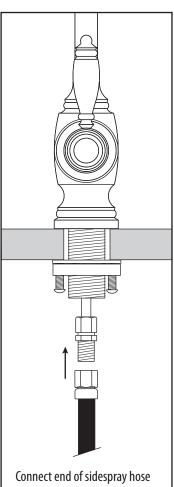
Insert side spray base (A) into side spray hole on your sink or counter. No plumbers putty is required. O-ring seals base. Slide washer (B), thread attaching nut (C) and securely tighten with channel locks.



side spray base.



hose cap (E) from end of sidespray hose tube (F) on faucet (G).



to sidespray hose tube. Use adjustable wrench to tighten. Turn water back on and check for leaks.