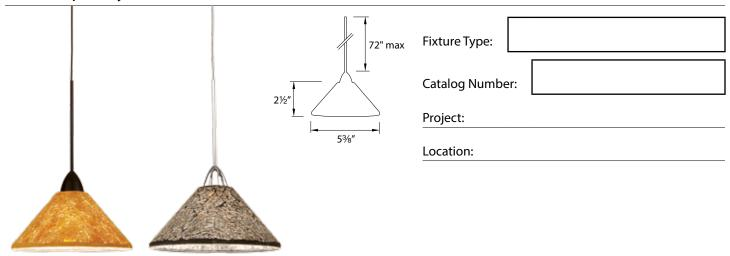
MICHA – model: G559

WAC LIGHTING

Responsible Lighting®

Contemporary Collection Glass Pendant



PRODUCT DESCRIPTION

Hand crafted from crushed gold and mirrored glass and set in grout to enhance the unique textures. The Micha family of shades brings comforting warmth into your home.

FEATURES

- Available in LED or Halogen
- Can be used on canopies, all Quick Connect™, line voltage, rail and track systems
- All socket sets include 72" wire that may be cut in the field
- 5 year WAC Lighting product warranty
- UL & CUL Listed

CONSTRUCTION

- Shade: Clear glass shade coated with glass shiver
- Socket Set: Aluminum w/clear glass lens
- MP Canopy: Steel

- Adapters Solorail™, Duorail™: Copper
- Adapters 120V Track, Flexrail1: Polycarbonate

COMPATIBLE SYSTEMS

Canopy (MP)

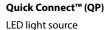
LED light source

Includes:

- Shade
- Quick Adjust™ Canopy (shown)
- Socket Set
- Lamp

The patent pending Quick Adjust™ Canopy has an adjustable cable that stores inside the canopy housing for easy in-field height adjustments.

Sold as a complete unit with a single Order Number, no adapters needed.



Includes:

- Shade
- Threaded Male Connector (shown)
- Socket Set
- Lamp



Can also be used on any Quick Connect™ Canopy (sold separately) no adapter needed.

Threaded Male Connector easily joins with all Quick Connect™ Adapters and Canopies.

For Lamp Specifications and Ordering Information see next page.

WAC Lighting www.waclighting.com Phone (800) 526.2588 • Fax (800) 526.2585 Headquarters/Eastern Distribution Center 44 Harbor Park Drive • Port Washington, NY 11050 Phone (516) 515.5000 • Fax (516) 515.5050

Western Distribution Center 1750 Archibald Avenue • Ontario, CA 91760 Phone (800) 526.2588 • Fax (800) 526.2585

MICHA - model: G559

WAC LIGHTING

Responsible Lighting®

Contemporary Collection Glass Pendant

SOCKET SET and LAMP INFORMATION

LED

Lamp: LEDme® (included)

Power: 4W Lumens: 330

Color Temperature: 3000K

CRI: 85

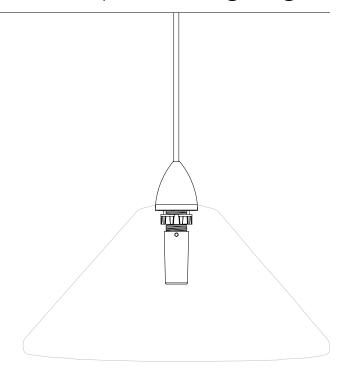
- May be dimmed w/electronic low voltage (ELV) dimmer
- Threaded ring used to secure shade to socket
- 30,000 hour rated life
- · Energy efficient
- No projected Ultraviolet or Infrared radiation

Low Voltage

Lamp: 12V Halogen JC-50 (included)

Power: 50W max

- May be dimmed
- · Lamp shield secures shade to socket
- Includes 12V, 50W halogen bi-pin
- 20W and 35W lamps available (order separately)

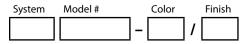


| System | Model | Lamping | Snad | e Finish | SOCK | et Finish |
|--------------------------------|-------|----------------|----------|----------------|------|---|
| MP Canopy QP Quick Connect™ | | LED Halogen | GL MR | Gold Mirror | СН | Brushed Nickel Chrome Dark Bronze |

Lamaniana Charda Finisha Cantrat Finish

Example: MP-LED559-GL/DB

Canopy models (MP) include Quick Adjust™ canopy Quick Connect™ (QP) models require additional adapter



Example: MP-LED559-GL/BN

SHADE COLORS

GL - Gold

MR - Mirror



SOCKET FINISHES

BN - Brushed Nickel



CH - Chrome



DB - Dark Bronze



WAC Lighting www.waclighting.com Phone (800) 526.2588 • Fax (800) 526.2585 Headquarters/Eastern Distribution Center 44 Harbor Park Drive • Port Washington, NY 11050 Phone (516) 515.5000 • Fax (516) 515.5050 **Western Distribution Center** 1750 Archibald Avenue • Ontario, CA 91760 Phone (800) 526.2588 • Fax (800) 526.2585

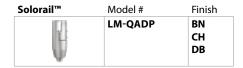
MICHA - model: G559

WAC LIGHTING

Responsible Lighting®

Contemporary Collection Glass Pendant

QUICK CONNECT™ ADAPTERS (order one per fixture)




| Duorail™ | Model # | Finish |
|----------|----------|--------|
| IF3I | LM2-QADP | BN |
| N/E | | CH |
| U) | | DB |
| w | | |

Flexrail1™ HM1-EN50 DB PT



ORDER NUMBER



Example: LM-QADP-BN

QUICK CONNECT™ CANOPIES with INTEGRAL DRIVER



| BN |
|----|
| CH |
| DB |
| |



| Model # | Finish |
|----------|--------|
| QMP-G1RN | MR |
| | |
| | |



| h |
|---|
| |
| |
| |



| Model # | Finish |
|----------|--------|
| QMP-G3RE | MR |
| | |


QUICK CONNECT™ CANOPIES for use with REMOTE TRANSFORMER







ORDER NUMBER



Example: QMP-60ERN-BN

FINISHES

BK - Black BN - Brushed Nickel CH - Chrome DB - Dark Bronze MR - Mirror

Headquarters/Eastern Distribution Center44 Harbor Park Drive • Port Washington, NY 11050
Phone (516) 515.5000 • Fax (516) 515.5050

Western Distribution Center 1750 Archibald Avenue • Ontario, CA 91760 Phone (800) 526.2588 • Fax (800) 526.2585

WT - White

PT - Platinum