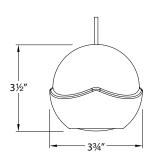
GENESIS- model: LED311

LEDme® LED Pendant







Fixture Type:	
Catalog Number:	
Project:	
Location:	

PRODUCT DESCRIPTION

With dual up-light and down light LED engines, Genesis combines functional performance and ambient lighting for a truly unique pendant. An evolutionary design in a compact size, resulting in a stunning decorative accent.

FEATURES

- All socket sets include 72" wire that may be cut in the field
- Free of projected heat, ultraviolet and infrared radiation
- · 50,000 hour rated life
- Replaceable LED module
- 5 year WAC Lighting product warranty
- UL & CUL Listed

FIXTURE PERFORMANCE

Watts	Lumens	Efficacy
9W*	210	23.3 Lm/W*

^{*}For QP models power consumption may vary depending upon the efficiency of the power supply being used.

SPECIFICATIONS

Construction: Fixture – Die-cast aluminum, glass ball and glass lens. Canopy – Steel. Solo/Duorail Adapters – Copper. 120V Track, Linear Track, Flex 1/2 Adapters – Polycarbonate.

Light Source: 3000K warm white LED, CRI: 85. Replacement module available.

Dimming: May be dimmed to 15% w/electronic low voltage (ELV) dimmer. QP model requires the use of a magnetic transformer.

Finish: Available in electroplated Brushed Nickel (BN).

Standards: UL and CUL Listed.

COMPATIBLE SYSTEMS

Canopy (MP)

Includes:

- Pendant
- Quick Adjust™ Canopy (shown)
- Socket Set

The patent pending Quick Adjust™ Canopy has an adjustable cable that stores inside the canopy housing for easy in-field height adjustments.

Sold as a complete unit with a single Order Number, no adapters needed.

Quick Connect™ (QP)

Includes:

- Pendant
- Threaded Male Connector (shown)
- Socket Set

For use on Linear Track, 120V Track, Solorail™, Duorail™, Flexrail1™ and Flexrail2™ with proper Quick Connect™ adapter (sold separately).

Can also be used on any Quick Connect $^{\mathtt{m}}$ Canopy (sold separately). No adapter needed.

Threaded Male Connector easily joins with all Quick Connect™ Adapters and Canopies.

ORDER NUMBER

System		Model #	Color		Finish		
	MP-LED	Canopy	311	BN	Brushed Nickel	BN	Brushed Nickel
	QPLED	Quick Connect™				CH	Chrome

311]-[BN	1	
-----	-----	----	---	--

Example: MP-LED311-BN/BN

FINISHES BN CH

REPLACEMENT MODULE
RM3X1-30-QP 3000K

See next page for all Quick Connect™ Adapters and Canopies.

WAC Lighting www.waclighting.com Phone (800) 526.2588 • Fax (800) 526.2585 **Headquarters/Eastern Distribution Center** 615 South Street • Garden City, NY 11530 Phone (516) 515.5000 • Fax (516) 515.5050

Western Distribution Center 168 Brea Canyon Road • City of Industry, CA 91789 Phone (800) 526.2588 • Fax (800) 526.2585

GENESIS- model: LED311

Quick Connect™ Adapters and Canopies





QUICK CONNECT™ ADAPTERS (order one per fixture)

Solorail™	Model #	Finish
H	LM-QADP	BN CH DB

Duorail™	Model #	Finish
ICI.	LM2-QADP	BN CH
Vi		DB


Linear	Model #	Finish
	SADP	BK BN WT







ORDER NUMBER



Example: LM-QADP-BN

QUICK CONNECT™ CANOPIES with INTEGRAL DRIVER



QUICK CONNECT™ CANOPIES for use with REMOTE TRANSFORMER

		1		*	
QMP-MI-TR	BN	QMP-1RN-TR	BN	QMP-1SQ-TR	BN
	СН		СН		СН
	DB		DB		DB

ORDER NUMBER

Model # Finish
-

Example: QMP-60ERN-BN

FINISHES

BK-Black BN-Brushed Nickel CH-Chrome DB-Dark Bronze FR-Frosted MR-Mirror PT-Platinum WT-White

WAC Lighting www.waclighting.com Phone (800) 526.2588 • Fax (800) 526.2585 Headquarters/Eastern Distribution Center 615 South Street • Garden City, NY 11530 Phone (516) 515.5000 • Fax (516) 515.5050 Western Distribution Center 168 Brea Canyon Road • City of Industry, CA 91789 Phone (800) 526.2588 • Fax (800) 526.2585